GLENSIDE Fire Protection District

Proudly serving Glendale Heights and Glen Ellyn Countryside



The Glenside Fire Protection District is dedicated to preserving the quality of life and property of our residents and businesses by providing diverse, high quality services that answer the needs of our community. We will participate actively in the community through education and prevention, serving as a role model that is identifiable, accountable and one that lets the community know

"We're there and we care"



2018 Annual Report











Chief's Welcome and Notes



On behalf of the Board of Trustees and all of the members of this department, I want to thank you for your interest and I hope this report will help you better understand some of the services we provide and the involvement that we have within our community. Some of the things we offer the community are senior safety classes, monthly CPR training opportunities, in school fire safety instruction and residential lock boxes for those that might have mobility or health and accessibility concerns.

We respond to both emergency and non-emergency situations and have agreements with our surrounding communities to share emergency services when we are committed to an incident and unable to respond. Our department takes pride in the level of participation that we have within our community and the organizations that we are affiliated with. We strive to be role models as well as good stewards of the public's trust. We look forward to the relationships that are built and the agreements that we have entered into and development of stronger bonds between our agency and those we have contact with and work with.

i

The training center we invested in last year and established in a residential house next to the fire station has been put to good use with over 1000 hours of training and prop development put into the facility over the past year. This facility and its convenient location allows us to train and expand our skills for fire and medical responses as well as developing rescue techniques. This is an exciting opportunity and our personnel are glad to have it available. We are pleased to provide this community and the area residents with well trained and professional individuals that are able to respond and handle most emergencies.

Our "sharps" disposal program has grown over the last year and we are proud to announce that we properly disposed of and kept over 945 pounds of sharps out of the landfills. We are still one of the few places in DuPage County where individuals can safely dispose of their needles and sharp medical devices.

As we prepare to enter into 2019, we look forward to planning our 50th anniversary celebration. We have redesigned our patch and department logo, not just for the 50th, but for the future as well. We developed a new logo that fits with the unique aspect of this department and we consider ourselves having some of the finest firefighters and medics in the area and are proud to have a distinct look.

Thank you for your support and interest in our department, and may you and your family enjoy a safe and productive 2019. Please contact me if you have questions or concerns regarding our department.

Sincerely,

Russell J. Wood

Kurs Wood

Fire Chief

Table of Contents

Glenside FPD Annual Report

Chief's Welcome and Notes	i
Table of Contents	ii
Our Mission Statement	1
2018 Response Summary	2
2018 District Information	3-5
Training Center	6-7
Foreign Fire Insurance Tax Board	8
Station Projects / District Grants	9
Incidents and Fire Loss	10-15
District Personnel / Demographics	16-21
District Training and Certifications for 2018	22-27
Community Awareness	28-30
Glenside Community Commitment and Charity	31-38
Public Education Events	39-44
Fire Prevention Bureau	45-46
Annual Firehouse and Statistical Reports	47
Emergency Responses by Unit	48
ALS vs BLS comparison	49
2018 Mutual Aid Ambulance Report	50-51
Annual Report Incident Type Report	52-54
Incidents by Day of Week / Shift	55
Year to Date Incident Participation	56-57

Glenside Fire District 2018

Our Mission Statement

The Glenside Fire Protection District is dedicated to preserving the quality of life and property of our residents and businesses by providing diverse, high quality services that answer the needs of our community. We will participate actively in the community through education and prevention, serving as a role model that is identifiable, accountable, and one that lets the community know:

"We're There and We Care"



Annual Report 2018

The members of the Glenside Fire Protection District take great pride in providing the residents and visitors of the District with quality cost effective care each and every day.

District members responded to 2,437 requests for service in 2018, essentially equal to the number of calls in 2017. Of the 2,437 responses 1,829 were for Emergency Medical Services which accounted for 75.1% of all calls this year. Our Paramedics and Emergency Medical Technicians had contact with 1,462 patients and provided advanced life support to 685 of them.

Fire data included 69 fire specific incidents and 120 hazardous condition incidents (with no fire). There were also 199 service related calls (a 46.7% increase from 2017) with the primary reason to assist with a lock-out or an invalid assist. We also saw an increase in smoke detector activation calls (303 with no fire) of the 417 total false alarm related calls.



The Glenside Five Protection District History

The Glenside Fire Protection District was created in June of 1969 through a referendum approved by the voters of the Glen Ellyn Countryside unincorporated area and the voters of the Village of Glendale Heights. In October of 1970 a new fire station was dedicated and held 6 pieces of fire equipment and provided a training room and living areas for the firefighters. In 1984 there was an addition of apparatus bays on the west side of the original building and in 1994 a two long two phase renovation project was started. The first phase, the renovation of the apparatus bays and the underground fuel storage tanks was completed during 1994. However, the second phase, the demolition of the meeting room and living areas of the original building and the construction of new living areas and administrative offices had to wait for funding. In March of 2002, the residents of the Glenside Fire Protection District voted to approve a three million bond issue to renovate the 32 year old fire station. On July 31, 2004 the dedication of the renovated fire station was opened to the citizens for their inspection. The building which was funded by the citizens is expected to serve the community for the next century. The bond commitment was completed by the District in December, 2018.

There have been five Fire Chiefs at Glenside over the years...the picture below shows four of those five.



Pictured left to right below:

Chief Robert Ahrens (1970-1972)

Chief Ralph Blust (1994-2004)

Chief Don Markowski (2004-2009)

Chief Russ Wood (2008—current)

Not pictured:

Chief Ron Dukes (1973-1994)

District Profile



The Glenside Fire Protection District, formed by its citizens in 1969 and organized under the general laws of the State of Illinois providing for the organization and operation of fire protection districts and is now under the provisions of the Fire Protection District Act of the State of Illinois, as amended (70 ILCS 705/0.01 et seq.). The District is located in west suburban DuPage County, approximately 25 miles west of the City of Chicago. The District is a multi-million dollar operation protecting 34,000 citizens in the community 24 hours each day 365 days each year with a single station. The District is proud to have a new ISO Class 2 rating and was OSHA inspected during 2017 with no violations.

The District provides a full range of services to its residents including, but not limited to: fire suppression and emergency medical services, hazardous materials response, fire prevention and public education, juvenile fire setters and various community events.

Each day, 24 hours a day, a minimum of five persons (but often eight) are on duty to respond to a variety of emergency incidents. Monday through Friday from 8a.m. until 4:30p.m. an administrative staff of five additional personnel are on duty. Fire Chief Russell Wood and Deputy Chief Richard Cassady manage the daily operations.

Three Trustees are elected by the citizens of the fire district to administer the funds and set policies for the District. And three Commissioners, who were appointed by the Board of Trustees and served in the calendar year of 2018 to support the hiring and promotional processes of full-time firefighters for the District.

Board of Trustees

Nicholas Kosiara, President

Sharon Christopher, Treasurer

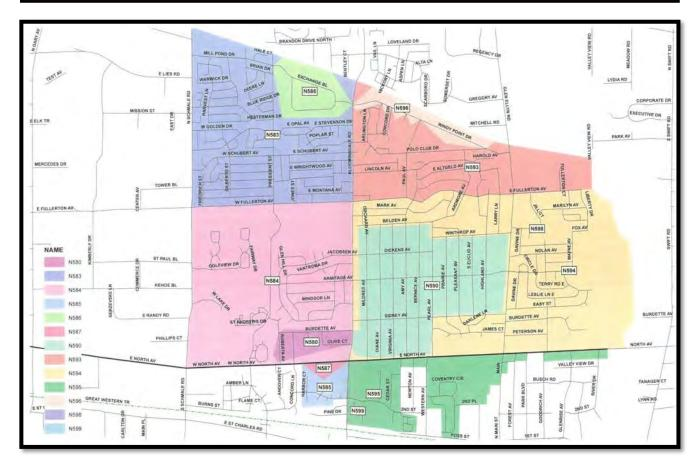
Richard Osborn, Secretary

Board of Commissioners

J. Martin Olsen, Chairman

Javier Guzman, Secretary

John Tautkus, Commissioner



Continuing District Excellence with Best Business Practices

The new District training center was purchased in August, 2017.

The property is being used to train firefighters in disciplines such as single family structural firefighting, emergency medical services, hazardous materials and specialty rescue responses. Cooperative training exercises are also being completed with neighboring departments as well as MABAS IL Division 12.

Pictures immediately below are of the modified interior rooms and some training exercises that took place in 2018. The training center has been utilized countless times resulting in over 1,000 hours of training for our firefighters in 2018.









The Glenside Training Center



March and April outdoor training pictures are related to roof training and exercises.

The location of the training center allows the firefighters to have more frequent hands-on training exercises and still be able to quickly respond to calls.





Firefighter quotes:

"The training center allows us to have the ability to adapt to current training needs"

"The training center has helped to provide us with a more realistic training environment to utilize."





Foreign Fire Insurance Board

The Glenside Foreign Fire Insurance Tax Board was created within the department to receive and authorize the expense of funds for the maintenance, use and benefit of the District as well as its members, as designated by Illinois State Statute. The Illinois Municipal League collects 2% of fire related taxable premiums from all insurance companies in the state and provides it to all fire departments.

The Glenside Foreign Fire Insurance Board continued with another great year of focusing on the needs of the District and its members. In 2018, the board approved expenses for kitchen supplies in the living quarters as well as the admin kitchen areas. The purchase of the filtered water bottle stations for both the main and lower levels the year prior yielded the equivalent of approximately 5,600 disposable plastic bottles eliminated from the waste system over the past two years.

The board also continues to approve money to be spent on kitchen supplies that benefit all shifts and employees. Personal cancer screening was paid for and provided to all employees of the District as well. The overall importance of employee health is the focus of the board's intent for related expenses.



In addition, the money previously designated over the past three years to be used on the new

workout/exercise room going into the basement of the District will be completed in the first half of 2019. New equipment for the room is expected to also be purchased in the upcoming calendar year. Firefighters are encouraged to work out on their shifts for an hour of physical activity. The dedication of the board will continue to assist the firefighters in their efforts to stay physically fit and assist them with the physical requirements of their daily jobs.

Board Members:

Chief Russell Wood Lieutenant Stephen Lipowski

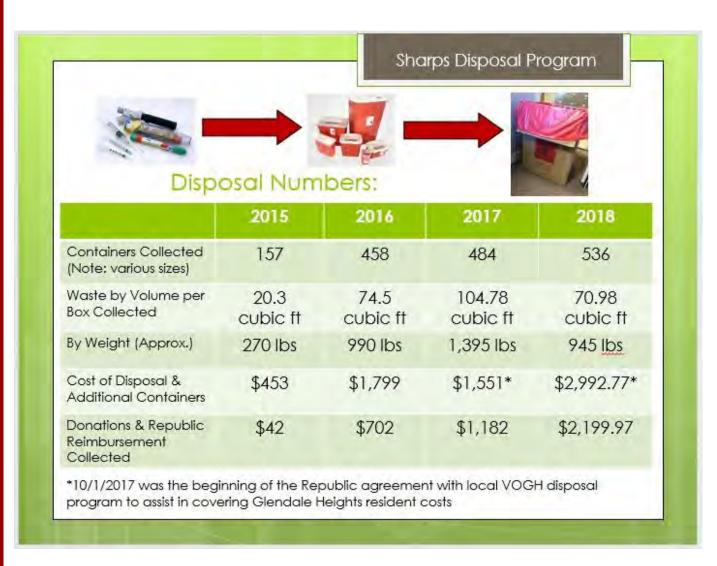
Lieutenant Walter Siewierski Acting Officer Jeffery Hammond

Acting Officer Brian Hauser Acting Officer Michael Pacie



Sharps Disposal Program

The District is proud to continue to be the leaders in DuPage County and in the State with the Sharps Disposal Program implemented in 2015. In late 2017, the Village of Glendale Heights' waste disposal company, Republic, contracted to partner with us and now provide a payment to supplement the cost of the program annually. We then continue to use a portion of the IPRF Safety Grant money to cover the remaining cost of the disposal and assist not only the citizens of the District but we also never turn away anyone disposing of sharps. Donations are received from all non-residents who are able to make one. The program has grown since its inception (see the disposal chart below) and is not only appreciated by those utilizing the program but encourages everyone to enhance their carbon footprint toward our environment. It is the District's hope that other fire departments will soon follow.







Weather is often times a challenge in the fire service with severe cold temperatures in the winter months and often times large amounts of snow as was seen on February 9th. Maintenance and clearing of snow in front and back of the fire station is critical as vehicles

are called to duty on heavy snow days.





There were 120 hazardous condition incidents in 2018 or 4.93% of all calls, a 13% increase from 2017.

Strong winds can cause trees to be uprooted, cause power lines to come down and cause other hazardous conditions to residents and firefighters.

May 30, 2018 brought heavy rains to the area at high speeds and dumping 8-12 inches of rain at a time. Pictures to the right are along Fullerton Ave.





Dryer fires continue to be one of the primary reasons for a household fire. This fire occurred on January 23rd on Paddock.

This microwave fire on August 8th could have been avoided if the top of the microwave was clean and not piled with clothing.



Noteworthy Facts:

There were six cooking fires accounting for 9% of all fire categorized calls in our District. Cooking area fires caused approximately \$3,500 in damages down by 90% compared to 2017.

120 hazardous condition calls (with no fire) were primarily related to gas leaks, carbon monoxide and power lines being down.

Black Shift took the most calls (847) in 2018 with 34.76% of all calls and were the busiest on Mondays.



Fires can sometimes be in challenging locations. This one occurred in a crawl space on February 26th on Easy Street. Often times thermal imaging cameras will be used to confirm that a fire is completely out in the walls or other hard to see areas of a home.



Above pictures from a fire that occurred on March 10th on Wrightwood Ave. show a fire that originated in a residential attic.

A fire investigation was completed by Fire Inspectors Lipponeur and Little. There were a total of 16 Fire investigations performed in the calendar year of 2018.

Pictures below are from March 18th the first of 5 car fires for the year occurring in a car lot on North Ave. and again on Wrightwood Ave. on June 25th in front of a residence.





A small fire in a bathroom on November 29th was just a few blocks away from the fire station on Bloomingdale Road. The fire was quickly extinguished by Engine 58's crew.





Noteworthy Facts:

105 vehicle incidents occurred ranging from accident with injuries to rescue and extrication 5 of those incidents were vehicle fires accounting for 7% of all fires for the District 199 Service calls took place in 2018. 112 were citizen invalid assist and accounted for 56% of those categorized calls. 38 were related to lock-outs.



An auto aid call was received on April 7th for a house fire in Glen Ellyn that grew to a 2nd alarm fire with an origin location in the attic. Unfortunately this fire had a fatality. We encourage our residents to regularly check their smoke alarms for proper operation.

Glenside was first on the scene and were first to get water on the fire. Carol Stream Tower assisted from a higher level. Lt. Siewierski (pictures right) and his shift worked the scene that day.



Noteworthy Facts:

69 Fire specific calls were logged for 2018 - 32 building fires, 13 outside fires

124 No Fire related calls were logged

417 False alarm and false calls occurred in 2018, 17% of all calls responded to Total estimated dollars lost for all calls in 2018 was recorded at \$167,965

The first real snowfall of November, 2018 resulted in wet, slick roads and the overturning of a semi-truck and its trailer at the corner of Glen Ellyn and Windy Point Roads. Firefighters are seen shoring the vehicle's cab so the driver could be assisted out. Luckily there were no major injuries and the vehicle was righted a short time later.

Safety message: Slow down on wet roads; black ice can take you by surprise when the temperature drops just below freezing.





An overturned pick-up truck on Bloomingdale Road in September, 2018 is shown below with scattered debris on the road from the vehicle's bed. Firefighters once again took steps to

secure the vehicle before needing to extricate the driver

through the roof.





The Glenside Fire Protection District Personnel

TRUSTEES



Nicholas Kosiara, President Serving Since 1990



Sharon Christopher, Treasurer Serving Since 1991



Richard Osborn, Secretary
Serving Since 2013

COMMISSIONERS



J. Martin Olsen, Secretary Serving Since 2014



John Tautkus, Chairman Serving Since 2013



Javier Guzman
Serving Since 2017

ADMINISTRATION







Richard Cassady
Deputy Chief
Serving Since 1997



Curt Shires
Fire Marshal
Serving Since 2006



Katherine Little
PT Fire Inspector
Serving Since 2016



Lawrance Cox PT Fire Inspector Serving Since 2018







Alexandra Galanopulos Secretary Serving Since 2012

FULL-TIME FIREFIGHTERS and FULL-TIME PARAMEDICS ON DAILY SHIFTS

Black Shift



Lt Stephen Liposwki Serving Since 2001



AO Michael Pacie, Jr. Serving Since 2010



Serving Since 1993



FF/PM Christopher Wallin FF/PM S. Isaac Evans Serving Since 2012

PM/FF Matthew Kaiser Serving Since 2015



Open Position



Note: Pictures shown are according to the roster as of December 31, 2018

Red Shift



Lt Chris Cavanaugh Serving Since 2001



AO Brian Hauser, Jr. Serving Since 2011



FF/PM Kyle Lipponeur Serving Since 2008



FF/PM Nicholas James Serving Since 2017

PM/FF Katherine Little
Serving Since 2009



PM/FF

Serving

PM/FF David Zielinski Serving Since 2007

Gold Shift



Lt Walter Siewierski Serving Since 1986



AO Jeffery Hammond Serving Since 2002



FF/PM Joseph Taylor Serving Since 2013



FF/PM Richard Malinoski Serving Since 2015

PM/FF Michael Guevara Serving Since 2018





Brian Pennington PM/FF Serving Since 2018

PART-TIME FIREFIGHTERS



John Brennan

Serving Since 2017



Natalie Johnson

Serving Since 2018



Ryan Dlouhy

Serving Since 2017



Robert Johnston

Serving Since 1998



Gregory Gravina

Serving Since 2014



Natalino Novielli

Serving Since 2007



Jordan Francik

Serving Since 2018

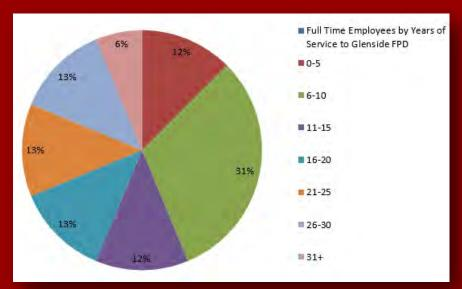


Michael Small

Serving Since 1994

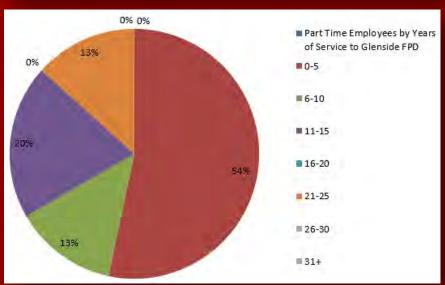
Note: Pictures shown are according to the roster as of December 31, 2018. All full-time contract paramedics also serve as part-time firefighters for the District, but were not pictured on this page.

DISTRICT DEMOGRAPHICS



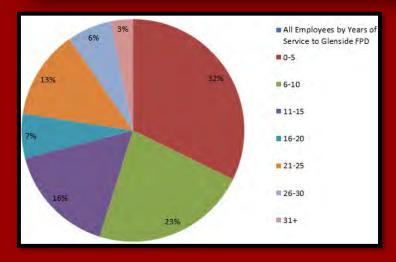
Graph charts show the demographics of the District members by years of service, both full-time and part-time (left and center).

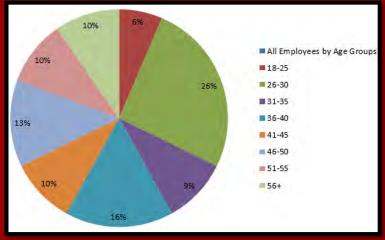
Note: PSI contract employees were included in the part-time numbers.



An age graph chart (bottom) of all employees (excluding Trustees/Commissioners) of the District as of December 31, 2018 identifies the largest percentage of employees, or almost one third of employees are 30 years of age or younger.

Note: Almost two-thirds (61.5%) of the District's part-time employees also fall in this same percentage.





District Training in 2018

TRAINING ANALYSIS BY CATEGORY—7,821 TOTAL HOURS:



2,400 Driving related training1,200 EMS related training (including Good Sam EMSS

continued education)

Fire Prevention Bureau - including pre-plans,

alarm testing & walk-thrus and training sessions

106 Live Fire Training Exercises

410 Officer Training

520 Specialty Teams - Hazardous Materials and

Technical Rescue Related

2,485 All remaining categories including meetings, BBP, fire

hose, ladders, officer training, rescue, ropes, ventilation, ice/water rescue, fitness training, detection and suppression systems, confined space, etc.





August, 2018

Firefighters participated in water training and rescue exercises at the Glendale Heights Aquatic Pool. The District is part of MABAS Division 12 who shares their Dive & Rescue Team consisting of firefighters from various fire departments.

Training Classes & Exercises



Live fire training took place at the Elmhurst Training Tower in October, 2018. This provided opportunity for District personnel to train on hose line advancement, victim search and removal, roof ventilation, forcible entry as well as self-rescue techniques.

Training Classes & Exercises

Hose Training & Pre-Planning

Training exercises at 1074 Michael Dr. took place in November, 2017. Shortly there after, a kitchen fire occurred at 1042 Michael Drive in December that turned into a box alarm incident. Reinforcing why training and pre-planning are so important at a variety of buildings in the District, especially those with challenges. The Fire Marshal will coordinate with the trainees during these exercises to address any special circumstances of the location.







Noteworthy:

An average of 312 hours of training were provided to each firefighter in 2018!

The District recorded 2,485 hours of training for firefighters and EMT's in 2018 during a variety classes.

Continued education in the EMS field is required annually for all paramedics.

District Training in 2018

Hazardous Materials Training in 2018





October, 2018

Firefighters participated in hazardous material decontamination training drills with MABAS Division 12 located in Addison. MABAS Division 12 drills are coordinated internally by training officer Lt. Chris Cavanaugh. All firefighters are encouraged to attend the sessions.







March, 2018 Decontamination training took place on all shifts and on Wednesday night drill. Weekly training is made available to all employees.

District Training in 2018

In September, companies took part training in a flashover simulator at the Elmhurst FD training facility. The simulator is designed to replicate a dangerous condition known as "flashover" that can occur in a structure fire. The simulator provides a controlled environment in which firefighters can observe the rapid growth of a fire from an incipient stage to a fully developed stage. This valuable training is aimed at giving firefighters a better understanding of fire behavior and will aid them in recognizing the signs of a potentially deadly flashover event.





Training & Certifications for 2018

OSFM and NIMS Certificates

Fire Officer I

Brian Hauser, Jr.

Instructor II

Joseph Taylor

Fire Service Vehicle Operator

John Brennan, Ryan Dlouhy

Juvenile Firesetter Interventionist

Brian Hauser, Jr.

Fire Service Instructor I

Scot Isaac Evans

Hazardous Material Technician B

Chris Cavanaugh, Scot Isaac Evans

Hazardous Materials First Responder Operations

Jordan Francik, Natalie Johnson

Basic Operations Firefighter

Jordan Francik, Natalie Johnson

Technical Rescue Awareness

Jordan Francik, Natalie Johnson

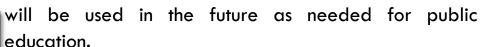
NIMS 100, 200, 700 & 800

Jordan Francik, Natalie Johnson

Community Awareness

Outdoor Recreational Fire and effects of gasoline on fires

A tragic incident took place in April at an outdoor recreational fire in a backyard where several high school students were celebrating an end of year get together. Several of the teenager were severely burned when gasoline was unsafely poured on the open flame of the fire. A public education training demonstration on the dangers of gasoline used on outdoor fire pits was performed by Glenside later that week by Chief Wood and shift firefighters. The news media was invited via press release and reported on several news stations to increase awareness of the dangers and hopefully decrease injuries in the future. A video of the demonstration was saved to work into the firefighters training reference files and











Community Awareness



Chief Wood and Paramedic/Firefighters Guevara and Ostrand addressed media questions and spoke to the events that occurred on the day of the incident. The Glenside Fire District invited the news media and performed a mock demonstration of the dangers of using gasoline on an open fire, particularly an outdoor fire pit.

Information about safety around outdoor fires was reinforced and notation to the types of flammable clothing versus certain materials was addressed.

The impact of cheap clothing and particularly synthetic materials worn around fires was also stressed. All natural materials like 100% cotton are best and will not burn as easily or melt, causing additional damage to an individual's skin.



Safety message:

Never add a flammable liquid to a fire, even if it is just smoldering.

Community Awareness

CPR Saves Lives Interview





District provided public classes include:

CPR/AED Training

First Aid Training

Healthcare Provider Training

In 2018, the District held 26 classes and trained 171 members of the public and/or businesses.

In August, Deputy Chief Cassady interviewed cardiac arrest survivor and public speaker, Ms. Heather Baker, on the benefits of learning CPR. With the assistance of the Village of Glendale Heights staff, a segment was filmed and aired on Glendale Heights TV. On February 1, 2018 Ms. Baker, at the age of 28, went into sudden cardiac arrest. Her co-workers at the Pecotonica, IL School District witnessed her collapse and immediately began CPR which saved Heather's life. The segment with Heather's incredible story was aimed at promoting the importance of learning CPR.

Link: The video link can be found on the District's website or at https://youtu.be/hLRy1nCa_G4

Glenside Community Commitment

Let's Get Involved...We Help When Where We Can...

National Night Out took place on August 7, 2018...and the firefighters were there to make sure the kids had fun and learned about fire safety, too (below left).

The District was represented by Chief Wood, DC Cassady and Fire Marshal Shires at the village's annual Christmas senior luncheon held at the Glendale Lakes Golf Course in December, 2018.



We're There and We Care...

Concerned citizens called the station and firefighters went to assist a loose parrot who had escaped their home. Firefighter Brennan to the bird rescue!



Glenside Community Commitment...



Night of Reading 2018

Fire Marshal Curt Shires read to students this year at District 15 Reskin Primary School. Night of Reading occurs annually in October as students are continued to be welcomed back to school. This event is designed to help Pre-K through Third Grade students develop the literacy foundation they need to become lifelong learners.

District 16 also holds a Day of Reading in the spring time of the year at the primary schools of Glen Hill and Pheasant Ridge.

The District is proud to be a part of these annual programs in our schools.

Glenside Community Commitment...

Memorial Day 2018

Services took place on this day remembering those who have died in active military service for our country. Joined by Village personnel and members of the local VFW (including our own Trustee Rich Osborn) a short ceremony was held and a 21 gun salute was executed to honor fallen servicemen.



Patriot Day 2018

Our shift members joined the Village of Glendale Heights personnel on September 11th to recognize and remember the loss of life and sacrifice given by so many, now recognized as Patriot Day.

Veterans Day 2018

Our shift members joined the Village of Glendale Heights personnel at Veterans Memorial Park for a tribute and day of remembrance honoring our military veterans.



Glenside Community Commitment...



Fishing Derby 2018

(Left) Acting Officer Hammond and Firefighters Wallin, Dlouhy and Johnston pose for the camera during the event

The Glenside Professional Firefighters Association Local 3277 once again sponsored the donation of and assistance with the stocking of fish for Lake Becerra for the annual Fishing Derby that took place in early October (\$1,000 value).

(Right) Acting Officer Pacie and Retired firefighter Nelson assist young fishermen with lines in the water and provide information on the types of fish to be caught.

(Right) The crew meet the truck from Missouri that are providing the stock for the lake. The stock included a variety of small gaming fish and a few larger ones, too.





Glenside Community Commitment...

Visit to the Fire Station

et's a BBQ

A trip to the fire station, learning stations and lunch served, what better way to spend a field trip from the Senior Center.

Senior members of the community signed up on a first come first served basis for this exciting event.

The firefighters served smoked pork loin sandwich, baked beans, pasta salad, chips, lemonade & brownies for dessert...yum yum!











Glenside Family For Charity





The Glenside Fire District and Glenside Professional Firefighters Association once again sponsored the 10th Annual Chicagoland Memorial Golf Tournament to benefit the National Fallen Firefighters Foundation (NFFF) and raised just over \$50,000 in this single day event. Administrative Assistant Laura Haiden was Co-Chairperson of the event representing the Glenside Fire District

along with Lieutenant Roger Bayne of Addison FPD. The ten year event has raised over \$373,000 for the foundation. Support to the NFFF provides support groups, scholarships and other assistance to families who have lost a fire fighter in the line of duty. Although the weather did not cooperate this year, sponsors and golfers still came out to support this great event.



Glenside Family For Charity





Thirteen Illinois survivors and their families were presented with remembrance blankets at dinner. The family members were able to golf or were present on hole #1 thanking attendees and sharing their stories of their firefighter's line of duty death.

The golf committee made special recognitions after dinner to the many sponsors who have been involved over the ten years of the event. The Glenside Fire Protection District and the Glenside Professional Firefighters Association were recognized for their 10 year dedicated support and honored with plaques.



Community Involvement and Support!

Christmas Sharing

Administrative Staff, the Glenside Professional Firefighters Association and additional staff donated funds toward the Village of Glendale Heights's Annual Christmas Sharing. Admin Staff went shopping this year for 11 children and have made this an annual tradition of giving back to the community.

Red Kettle Day for Salvation Army - Pictured right

Park Parties

Firefighters answer attendee's questions on vehicles and apparatus at various park parties hosted by the Village of Glendale Heights throughout each summer. (Below)



So nice to see our friends from the DuPage Fire Chiefs Association ringing the bell for the Salvation Army today in Wheaton. Thank you Chiefs! @salarmychicago @CityOfWheaton





Fire Chief for a Day

St. Matthew's in Glendale Heights is raising money for a new playground set and asked the Fire District to contribute to their silent auction. The District provided time and talent through their Fire Chief For a Day Certificate. We wish St. Matthew's the best of luck in raising the remaining funds needed to complete their project. Station tours are available by appointment for groups. Walk-ins are welcome any time as long as members are available and not on calls.

Public Education Events



Annual Public Education Events

The District and its members were once again present at various public education events held within our community as well as at our own station.

- Glendale Heights 5-Day Fest with fireworks, first aid tent and public education information provided
- ♦ Health And Safety Fair held at the Glendale Heights Sports Center
- ♦ Fishing Derby, Chili Cook-Off and Harvest Fest
- Various Parties in the Park sponsored by the Village
- ♦ National Night Out

See detailed report with public attendance summaries for a complete listing of events.

Annual In School Education Program

The District has continued to work with the administration for schools that reside within our District. The 2nd Grade Fire Safety Program has continued in the District 16 schools for the past 10 years. This past year, the students were evaluated at the beginning and end of the 7 month program.

- \$\delta\$ 63% of students went from fail (60% or lower) to pass (80% or higher) on the fire safety quiz, bringing 99% students to an acceptable fire safety knowledge level
- ♦ 100% of students increased their overall quiz score over the course of the program

Public Education Events & Community Involvement



Public Events - Clockwise: FF Evans at National Night Out, Lt. Siewierski and FF Gill at Leah Alvarez's birthday party; Chief Wood at Character Counts Breakfast, Chief Wood with Deputy Chief Cassady and FM Shires and staff at Summerfest; Chief Wood calling bingo at Summerfest, FF James and A/O Hauser with residents cooling off at Summerfest., FF James giving a tour of an engine, Demonstration at the Car Show, (center bottom) Deputy Chief Cassady at Character Breakfast; (center top) Lt. Lipowski with FF Evans and FF Ostrand at a block party.

Public Education Events & Community Involvement



Public Events - Clockwise: Shift crew for annual Health & Safety Fair at the VOGH Sports Hub; Shift crew and VOGH PD members at Thanksgiving; Acting Officer Hauser by the ambulance at Safety Fair; Firefighters stocking Lake Becerra for the Fishing Derby; Firefighters assisting with lunch for the union sponsored Lunch and Learn for the VOGH Seniors; FF Evans at Patriot's Ceremony, PT FF Gravina and FF James handing out candy at Safety Town on Halloween.

Public Education Events

Health & Safety Fair

2018















Public Education Event



Change your clocks change your batteries in smoke detectors & carbon monoxide detectors

Practice Fire Safety Year Round -Watch What You Heat





Public Education Events

Health & Safety Fair

2018















Public Education Event



Change your clocks change your batteries in smoke detectors & carbon monoxide detectors

Change your smoke detectors every 7-10 years





Public Attendance Summary

Description	# of Events	Public #Adults	Public #Children
2 nd Grade Fire Safety Program	7	36	900
9/11 Memorial visits	4	10	
AHA First Aid	8	58	
AHA Health Care Provider CPR	5	12	
AHA Heartsaver CPR	13	101	
Block Parties	1	30	15
Blood Pressure Checks	21	246	
Book Reading - Reskin School	1	2	60
Breakfast with the Easter Bunny	1	200	125
Breakfast with Santa	1	200	50
Fire Extinguisher Training	1	28	
Fishing Derby	1	200	75
Glendale Heights Fest	1	2000	1500
Harvest Fest	2	200	50
Health and Safety Fair	1	300	145
How To Fest	1	100	20
Lunch and Learn	3	80	
Medic Coverage	5	90	
Memorial Day Ceremony/Veterans Day	2	45	
National Night Out	1	80	35
Operation Beep	1	2	
Park Party	11	460	230
Patriot Day Ceremony	1	50	10
Public Education - Other	2	29	
Safety Saturday - DuPage County Fairgrounds	1	40	15
Safety Town (Halloween)	1		300
Station Tour	3	23	
School Tours	12	28	
Scout Troops	2	8	32
Senior Fire Safety Program	5	120	
Shine and Show Car Show	1	100	20
Total Public Attendance:	120	4878	3582

Fire Prevention Bureau Report



The Fire Prevention Bureau has undergone a few changes in 2018. The Fire Marshal's position became part-time at 20 hours per week. A new part-time inspector was hired for a total of two part-time inspectors.

The industrial vacancies that were abundant in the 2008 financial crisis have rebounded nicely with near full occupancy in our fire district. The bureau experienced an increase in building remodels as well as an increase in occupancy of business and factory spaces.

Surprisingly, there were many new construction starts for our commercial businesses. A Jeep dealership, Popeye's/Kentucky Fried Chicken and Freddy's Custard and Steak Burgers are all looking to go in on the North Ave. strip of the District.

Spraying Systems Auto Jet Division has moved into 100 Lake Drive. Shelby's Food and Slot Machines opened, as well as the sister location known as Stella's on North Ave. Herbst High Performance Auto repair moved into 1244 Bloomingdale Rd and Family in Faith Church opened up a long awaited food pantry on their property.

G. Stanley Hall School finished a large addition and remodel. Both G. Stanley Hall and Reskin schools (District 15) received a grant to install fire sprinklers in their buildings. Other upgrades to the fire alarm systems were completed as well.

Fire Prevention Bureau

Medefil Inc. continues to expand at 405 Windy Point and are remodeling 250 Windy Point as well. Hydac has purchased another building and desire to acquire two more. That will make six buildings they own, employing hundreds of workers.

The Glendale Lakes Townhomes have completed their transition from old fire alarm board to individual wireless fire alarm transmitters. North Star Metals now has three locations in Glendale Heights with their newest one at 70 Exchange Blvd. New business, Nongshim moved into 194 Exchange Blvd and are a warehouse for Ramen Noodles.

Glen Oaks has finished with all of their phase work this year. Day surgery, a new doctor's lounge and the entire behavioral health wing were included in this phase of work.



Below is a statistical summary for the 2018 Fire Prevention Bureau with 828 total activities:

27 Public Education Activities 245 Fire Alarm Tests

414 Fire Inspections 20 Meetings

36 Consultations/Service Calls 73 plan reviews

12 Fire Related Training Sessions 1 Investigation

Total fees collected in 2018 were \$13,248.50

Curt Shires, Fire Marshal

Katherine Little and Lawrance Cox, Fire Inspectors



The following pages provide reporting data generated from Firehouse Software, a National Fire Incident Reporting System (NFIRS). This is the compliant reporting and records management software system the District utilizes to track fire and emergency medical services (EMS) calls. This system also tracks the scheduling of firefighters, training, equipment, public education events and many other fire department related information that requires tracking. The District also tracks specific training, certifications, legal requirements and other data in the newly acquired Target Solutions.

EMS call records are supported by additional information through the Image Trend System and the billing process with an outside contracted billing company.

RESPONSES BY UNIT 2018

CHIEF 58	21
DEPUTY 58	57
MEDIC 58*	1754
ENGINE 58*	1412
ENGINE 59**	8
MEDIC 59**	437
QUINT 58	47
INSPECTOR 58	19
INSPECTOR 59	4
UTILITY 58	11
BRUSH 58	0
BRUSH 59	0



TOTAL

*Lead apparatus vehicle out / **Second apparatus vehicle out
Note: Station Standby occurred for 134 responses in 2018





Glenside Fire Protection District Historical Comparison of Transports ALS vs. BLS

	2014	2015	2016	2017	2018
ALS Transports	686	760	703	633	685
BLS Transports	400	364	427	400	492
Refused Treat/Transport	208	231	362	214	317
Treated, Refused Transport	150	97	149	223	180
DOA	17	10	26	16	17
MPR	60	73	75	51	43
Treated, Transferred Care	8	12	12 16		45
Transported by GSDE	1086	1124	1130	1263	1177
ALS Calls (Total)	782	825	993	845	973
BLS Calls (Total)	747	723	766	797	785
Total Calls	1589	1580	1851	1642	1829



Mutual Aid Ambulance Report

2018 Given Given January Rebruary March April May April May July August September October November December Total Bloomingdale II/n Addison 1 4 1 1 1 1 2 1 2 1 1 1 1 3 6 4 6 6 1 1 7 2 3 3 Glven 4 Received January February March April May June July August September October November December Total 2 1 1 1 1 4 4 6 6 7 1 3 2 1 1 1 1 4 4 6 6 1 1 7 2 3 3 3 4 2 1														
January February March April April May June July August September October November December Total Trotal Total Trotal Total Trotal T	2018 Viven													
1 1 4 1 3 4 2 1 2 1 1 1 1 3 2 1 2 1 1 1 1 1 3 2 1 2 1		January	February		April	May	June	July	August	September		November	December	Total
2 2 2 1 1 1 1 1 2 1 1 1 3 2 1 2 1 1 1 1	Sloomingdale	-	_		-	က	4			2	-		က	20
2 2 1 2 1 1 1 2 1 1 3 2 1 2 1 1 1 2 3 3 Given 3 3 6 4 6 6 1 1 7 2 3 3 Given January February March April May June July August September October November December Total 6 2 6 7 1 3 2 1 2 3 Receiver 1 1 4 9 8 7 0 11 1 5 3 4 2 3 Receiver	ombard													0
3 3 6 4 6 6 1 1 7 2 3 3 Given January February March April May June July August September October November December Total 6 2 6 7 1 3 2 1 1 1 2 3 3 4 2 3 Received	Sarol Stream	2	2		7	-	_	-	-	က		7		15
3 3 6 4 6 6 1 1 7 2 3 3 Given January February March April May June July August September October November Total eam 6 2 6 7 1 3 2 1 2 3 3 The seam 1 1 1 1 1 1 1 1 1 1 1 1 1 1 1 1 1 1 1	Slen Ellyn			_	-		-			2	-			9
3 3 6 4 6 6 1 1 7 2 3 3 Given January February March April May June July August September October November December Total rigale 2 2 6 7 1 3 2 1 2 3 Received The first sequence of the first seque	\ddison													0
3 3 6 4 6 6 1 1 7 2 3 3 Given	Other			-		7						-		4
Ved January February March April May June July August September October November December Total ingdale 2 1 1 1 1 1 ard 6 2 6 7 1 3 2 1 2 3 Stream 6 2 6 7 1 1 1 1 1 Ellyn 1 1 1 1 1 1 1 1 3 n 4 9 8 7 0 11 1 5 3 4 2 3	otals	3	3	9	4	9	9	1	-	7	2	3		Given
January February March April May June July August September October November December Total ingdale 2 2 1 2 1 3 2 1 2 3 3 3 4 2 3 Received ingdale 2 4 9 8 7 0 11 1 5 3 4 2 3 Received														45
January February March April May June July August September October November December Total and stream 6 2 6 7 1 3 2 1 2 3 3 3 2 1 1 1 1 1 1 1 1 1 1 1	Received													
ingdale 2 2 1 1 2 2 1 1 1 1 1 3 2 1 1 1 1 1 1 1		January	February	March	April	May	June	July	August	September		November	December	Total
Stream 6 2 6 7 1 3 2 1 2 3 3 3 3 8 8 7 0 11 1 5 3 4 2 3 Received	lloomingdale ombard	7	7	-	~		7				7	2	-	0
allyn 1 1 4 1 1 1 1 1 1 1 1 1 1 1 1 1 1 1 1	Sarol Stream		9	2	9		7	-	က	2	-		2	30
2n 1 1 4 1 1 1 1 1 1 1 1 1 1 1 1 1 1 1 1	Slen Ellyn			-			τ-							2
1 1 1 1 1 1 1 1 1 1 1 1 1 1 1 1 1 1 1	ddison	-	-	4					~	-				ω
4 9 8 7 0 11 1 5 3 4 2 3 Receive	Other	~					-		-		-			4
	otals	4	6	8	7	0	11	-	2	3	4	2	3	Received
														57

Febuary 3 March 3 April 3 May 7 June 4 July 1 September 2 October 11	Received 4 0 3 3 3 7 1 4 1 1 2 4 5 2 4 11 2 4	Given	Received 4 0 0 4 4 0 0 6 6 6 5 5 8 8 8 6 6 6 10 6 6 6 6 6 6 6 6 6 6 6 6 6 6 6	Given Received 6 0 5 1 6 6 7 1 12 2 5 5 8 4 4 4 4 4	Given Received 8 6 4 0 7 1 4 5 5 2 2 3 7 2 2 3 7 2 2 4	Given	Received 3 3 3 4 4 4 4 4 4 4 4 4 4 4 4 4 4 4 4
December 6	2) r		m	3
Total 52	22		00	0	8	m	~



Annual Report Incident Type Report

Alarm Date Between {01/01/2018} And {12/31/2018}

The state of the s	Count	Pct of Incidents	Total Est Loss	Pct of Losses
Incident Type	Count	Including	200 2000	
4 Hazardous Condition (No Fire)	30	1.23%	\$0	0.00%
424 Carbon monoxide incident		0.24%	\$0	0.00%
440 Electrical wiring/equipment problem, Other	6	0.24%	\$0	0.00%
441 Heat from short circuit (wiring),	1	0.28%	\$1,525	0.90%
442 Overheated motor	7 26	1.06%	\$1,323	0.00%
444 Power line down 445 Arcing, shorted electrical equipment	5	0.20%	\$0	0.00%
445 Archig, Shorted electrical equipment	120	4.92%	\$1,525	0.90%
		2		
5 Service Call			- F-22	0
510 Person in distress, Other	1	0.04%	\$0	0.00%
511 Lock-out	38	1.55%	\$40	0.02%
520 Water problem, Other	2	0.08%	\$0	0.00%
522 Water or steam leak	6	0.24%	\$0	0.00%
531 Smoke or odor removal	7	0.28%	\$0	0.00%
550 Public service assistance, Other	1	0.04%	\$0	0.00%
551 Assist police or other governmental agency	11	0.45%	\$0	0.00%
552 Police matter	1	0.04%	\$0	0.00%
553 Public service	2	0.08%	\$0	0.00%
554 Assist invalid	112	4.59%	\$0	0.00%
555 Defective elevator, no occupants	1	0.04%	\$0	0.00%
561 Unauthorized burning	3	0.12%	\$0	0.00%
571 Cover assignment, standby, moveup	14	0.57%	\$0	0.00%
	199	8.16%	\$40	0.02%
			Y.	
6 Good Intent Call		2 129	¢0	0.00%
611 Dispatched & cancelled en route	52		\$0 \$0	0.00%
621 Wrong location	1	(1) III	400	0.00%
622 No Incident found on arrival at dispatch	43		\$0 \$0	0.00%
631 Authorized controlled burning	1		\$0	0.00%
651 Smoke scare, odor of smoke 671 HazMat release investigation w/no HazMat	11		\$0	0.00%
0/1 hazhae leleaze integrigación mas	109		\$0	0.00%
7 False Alarm & False Call		0.00%	\$0	0.00%
700 False alarm or false call, Other	2		\$0	0.00%
710 Malicious, mischievous false call, Other	1			0.009
711 Municipal alarm system, malicious false	1		\$0	
712 Direct tie to FD, malicious false alarm	2		\$0	0.009
715-Local alarm system, malicious false alarm	1		\$0	0.009
730 System malfunction, Other	Ē	0.20%	\$0	0.009



Annual Report Incident Type Report

Alarm Date Between {01/01/2018} And {12/31/2018}

Incident Type	Count	Pct of Incidents	Total Est Loss	Pct of Losses
1 Fire				
100 Fire, Other	1	0.04%	\$0	0.00%
111 Building fire	32	1.31%	\$121,200	72.15%
113 Cooking fire, confined to container	6	0.24%	\$3,500	2.08%
114 Chimney or flue fire, confined to chimney	1	0.04%	\$100	0.05%
115 Incinerator overload or malfunction, fire	1	0.04%	\$500	0.29%
131 Passenger vehicle fire	5	0.20%	\$35,600	21:19%
140 Natural vegetation fire, Other	1	0.04%	\$0	0.00%
150 Outside rubbish fire, Other	3	0.12%	\$0	0.00%
151 Outside rubbish, trash or waste fire	10	0.41%	\$0	0.00%
154 Dumpster or other outside trash receptacle	3	0.12%	\$0	0.00%
155 Outside stationary compactor/compacted	1	0.04%	\$0	0.00%
161 Outside storage fire	1	0.04%	\$5,000	2.97%
162 Outside equipment fire	3	0.12%	\$0	0.00%
163 Outside gas or vapor combustion explosion	1	0.04%	\$0	0.00%
	69	2.83%	\$165,900	98.77%
		4.7 A.7 X.1	***	0.0010
	4	0.16%	\$0	0.00%
Rescue & Emergency Medical Service Incident				
311 Medical assist, assist EMS crew	1	0.04%	\$0	0.00%
320 Emergency medical service, other	1	0.04%	\$0	0.00%
321 EMS call, excluding vehicle accident with	1,413	57.98%	\$0	0.00%
322 Motor vehicle accident with injuries	79	3.24%	\$0	0.00%
23 Motor vehicle/pedestrian accident (MV Ped)	8	0.32%	\$0	0.00%
24 Motor Vehicle Accident with no injuries	9	0.36%	\$500	0.29%
50 Extrication, rescue, Other	2	0.08%	\$0	0.00%
52 Extrication of victim(s) from vehicle	2	0.08%	\$0	0.00%
53 Removal of victim(s) from stalled elevator	1	0.04%	\$0	0.00%
81 Rescue or EMS standby	1	0.04%	\$0	0.00%
	1,517	62.24%	\$500	0.29%
Hazardous Condition (No Fire)				
00 Hazardous condition, Other	2	0.08%	\$0	0.00%
00 Hazardous condition, Other 11 Gasoline or other flammable liquid spill	2	0.08%	\$0 \$0	0.00%
00 Hazardous condition, Other 11 Gasoline or other flammable liquid spill 12 Gas leak (natural gas or LPG)				
00 Hazardous condition, Other 11 Gasoline or other flammable liquid spill 12 Gas leak (natural gas or LPG) 13 Oil or other combustible liquid spill	1	0.04%	\$0	0.00%
00 Hazardous condition, Other 11 Gasoline or other flammable liquid spill 12 Gas leak (natural gas or LPG)	1 37	0.04%	\$0 \$0	0.00% 0.00%



Annual Report Incident Type Report

Alarm Date Between {01/01/2018} And {12/31/2018}

	72 112	Pct of	Total	Pct of Losses
Incident Type	Count	Incidents	Est Loss	HOSSES
7 False Alarm & False Call			17.2	
731 Sprinkler activation due to malfunction	1	0.04%	\$0	0.00%
733 Smoke detector activation due to	8	0.32%	\$0	0.00%
735 Alarm system sounded due to malfunction	15	0.61%	\$0	0.00%
736 CO detector activation due to malfunction	11	0.45%	\$0	0.00%
740 Unintentional transmission of alarm, Other	2	0.08%	\$0	0.00%
741 Sprinkler activation, no fire -	5	0.20%	\$0	0.008
743 Smoke detector activation, no fire -	293	12.02%	\$0	0.00%
744 Detector activation, no fire -	10	0.41%	\$0	0.00%
745 Alarm system activation, no fire -	52	2.13%	\$0	0.00%
746 Carbon monoxide detector activation, no CO	8	0.32%	\$0	0.00%
	417	17.11%	\$0	0.00%
				- 1
8 Severe Weather & Natural Disaster	1	0.04%	\$0	0.00%
812 Flood assessment	1	0.04%	\$0	0.00%
814 Lightning strike (no fire)				
	2	0.08%	\$0	0.00%

Total Incident Count: 2437

Total Est Loss:

\$167,965



Glenside Fire Protection District Annual Report Incidents by Day of Week/Shift Alarm Date Between {01/01/2018} And {12/31/2018}

Day/Shift	Count	Percentage
Sunday		8
1 Black	116	4.76%
2 Red	105	4.30%
3 Gold	118	4.84%
	339	13.91%
Monday		
1 Black	143	5.86%
2 Red	128	5.25%
3 Gold	105	4.30%
	376	15.42%
Tuesday		
1 Black	113	4.63%
2 Red	118	4.84%
3 Gold	124	5.08%
	355	14.56%
Wednesday		
1 Black	114	4.67%
2 Red	121	4.96%
3 Gold	124	5.08%
	359	14.73%
Thursday		
1 Black	111	4.55%
2 Red	111	4.55%
3 Gold	96	3.93%
	318	13.04%
Friday		
1 Black	128	5.25%
2 Red	109	4.47%
3 Gold	123	5.04%
	360	13.28%
Saturday		
1 Black	122	5.00%
2 Red	116	4.76%
3 Gold	92	3.77%
	330	13.54%



Incident Notes:

In 2018 the percentage of least calls came in on Thursdays throughout the year and the percentage of most calls occurred on Mondays.

Total l	ncidents	by Shift
Day/Shift	Count	Percent
1 Black	847	34.76%
2 Red	808	33.16%
3 Gold	782	32.09%
	2,437	100%



Annual Report Year-to-date Incident Participation

Activity Date Between {01/01/2018} And {12/31/2018}

Staff Id/Name	Jan	Feb	Mar	Apr	May	Jun	Jul	Aug	Sep	Oct	Nov	Dec	Total I	ercent?
1107 Alvarez, Matthew E	3	0	0	0	0	0	0	0	0	0	0	0	3	0.12
1108 Brennan, John	27	24	23	18	26	13	34	17	16	32	26	20	276	11.32
1010 Cassady, Richard W	9	4	3	9	11	5	5	6	6	3	9	2	72	2.95
1006 Cavanaugh, Chris T	35	29	36	39	37	23	33	29	40	34	40	24	399	16.37
1123 Cox, Lawrence	0	0	0	0	0	0	0	1	0	1	0	0	2	0.08
1056 DiGioia, Louis J.	2	5	0	0	4	2	0	0	1	0	0	0	14	0.57
1110 Dlouhy, Ryan	36	43	20	40	30	34	12	27	41	30	60	36	409	16.78
1116 Doyle, Michael	51	57	8	0	0	0	0	0	0	0	0	0	116	4.76
1086 Errington, Jacob M	60	52	66	5	0	0	0	0	0	0	0	0	183	7.50
1072 Evans, Scot I.	22	21	30	22	24	19	34	21	27	11	49	26	306	12.55
1119 Francik, Jordan	0	0	0	0	0	15	29	29	33	27	31	36	200	8.20
1096 Gill, Robert	54	0	0	0	0	0	0	0	0	0	0	0	54	2.21
1088 Gravina, Gregory	9	15	7	1	27	53	44	29	17	19	2	7	230	9.43
1121 Guevara, Michael	0	0	9	70	63	64	64	50	87	62	64	68	601	24.66
1011 Hammond, Jeffery C	31	16	33	41	20	60	36	28	41	27	31	31	395	16.20
1060 Hauser, Brian R	31	26	22	37	33	42	37	23	42	39	32	27	391	16.04
1112 James, Nicholas	34	21	28	30	41	24	26	17	25	23	33	32	334	13.70
1118 Johnson, Natalie E,	0	0	0	0	1	18	9	0	1	13	30	31	103	4.22
1018 Johnston, Robert D	11	11	24	13	18	14	1	6	9	8	15	20	150	6.15
1095 Kaiser, Matthew	7	22	24	37	40	31	27	66	76	61	59	63	513	21.05
1004 Lipowski, Stephen D	46	29	33	33	13	17	26	38	22	38	46	49	390	16.00
1029 Lipponeur, Kyle M	29	37	38	38	35	36	29	30	31	20	40	21	384	15.75
1033 Little, Katherine A	38	51	71	72	71	51	55	46	71	45	58	65	694	28.47
1124 Lorenz, Charles F	0	0	0	0	0	0	0	0	0	53	10	, 0	63	2.58
1102 Malinoski, Richard	31	35	30	50	35	43	34	36	41	13	34	26	408	16.74
1113 Martinez, Miguel A.	7	9	6	6	7	8	1	0	0	0	0	0	44	1.80
7002 Matteson, Rachel	0	0	7	11	23	44	19	0	0	0	0	0	104	4.2
9000 NO GLENSIDE PERSONNEL, 0	0	0	0	1	0	1	0	0	0	0	1	2	5	0.20
1028'Novielli, Natalino G	4	0	15	6	8	0	12	17	20	12	12	21	127	5.23
1082 Ostrand, Gregory E	65	58	63	62	59	69	53	46	4	0	0	0	479	19.65
7003 Owens, Robert	0	0	5	5	31	47	32	0	0	0	0	0	120	4.9
1013 Pacie, Michael J	54	34	38	20	25	0	0	0	0	28	27	24	250	10.2
1122 Pennington, Brian J	0	0	0	23	57	59	45	38	79	54	44	52	451	18.5
1034 Shires, Frank C	2	0	1	1	2	2	1	3	2	3	0	0	17	0.6
1003 Siewierski, Walter W	43	31	25	29	49	34	26	20	40	32	30	29	388	15.93
1016 Small, Michael R	18	19	14	21	27	3	9	10	19	23	19	16	198	8.13
1062 Spathis, Spencer G	65	40	8	0	0	0	0	0	0	0	0	0	113	4.63
1079 Taylor, Joseph R.	32	33	35	12	39	31	38	28	33	44	20	33	378	15.53
1117 Turner, Jake	5	53		55		47	61	42	0	0	0	0	373	15.30



Annual Report Year-to-date Incident Participation

Activity Date Between {01/01/2018} And {12/31/2018}


Staff Id/Name	Jan	Feb	Mar	Apr	May	Jun	Jul	Aug	Sep	Oct	Nov	Dec	Total	Percent
1009 Wallin, Christopher T	46	32	25	21	30	28	47	29	45	32	0	43	378	15.51
1120 Warren, Sean	0	0	29	5	0	0	0	0	0	0	0	0	34	1.39
1000 Wood, Russell J	3	2	2	3	5	1	1	2	5	1	5	2	32	1.31
1023 Zielinski, David G	24	6	33	34	30	26	22	24	27	52	42	51	371	15.22
0 Zz-No, Callbacks	0	0	0	0	3	5	0	0	1	0	1	0	10.	0.41

			Total		Runs	by M	lonth				
Jan	218	Feb	186	Mar	202	Apr	205	May	214	Jun	189
Jul	211	Aug	185	Sep	219	Oct	204	Nov	208	Dec	196

Grand Total Runs: 2,437















GLENSIDE FIRE PROTECTION DISTRICT

"Only those who will risk going too far can possibly find out how far one can go." - T.S. Elliot





1608 Bloomingdale Road Glendale Heights, IL 60139-2657 (630) 668-5323 Office (630) 668-5396 Fax www.glensidefire.org

Fire Chief Russell J. Wood Deputy Chief Richard Cassady