

Chief's Welcome & Notes



On behalf of our elected Board of Trustees and members of this Fire District, thank you for your interest in our department. Our hope is that this report will help you understand what we do and showcase the services we provide which also includes our involvement in the community.

2019 was a busy year for us. We celebrated our 50th anniversary in June which included an anniversary celebration with several hundred people coming through our doors to tour our station and see our apparatus and equipment. While researching data in preparation of our celebration we were able to identify at least 95 different fire or medical related agencies that our people have gone to after working with us. Having originally been a volunteer department and still being a department that uses "on call" personnel, we have had hundreds of people pass through our doors and receive training and valuable skills before moving onto other departments or opportunities in the fire or medical fields. Our long serving Fire Marshal Curt Shires retired which meant that we needed a new

Fire Marshal and hired Brad Butler in March to fill that role.

We made a couple of big improvements to our facility during the year. The first was taking advantage of a cost sharing energy savings grant through Commonwealth Edison to upgrade all of the lighting at our station to efficient LED lights, this will realize a return on our investment in less than three years. The second project had our firefighters using funds available to them to split the cost of upgrading our fitness facility with the District. During the process we were able to repurpose underutilized office space and make an area that promotes fitness while still maintaining space to conduct the business of the District.

In October we participated in a two-day Emergency Preparedness Conference hosted by the Village of Glendale Heights that included decision makers from the Schools, Village Departments, County and local public agencies as well as both Fire Districts that serve the Village of Glendale Heights. These types of conferences and the tabletop disaster scenarios we participate in increase our ability to better communicate with our neighboring departments and agencies while handling emergencies in our area.

We were fortunate to hire a new firefighter in May to replace a firefighter that took a job in Chicago. Unfortunately, we suffered a loss on our Board of Trustees, Sharon Christopher who served as a Trustee for over 28 years passed away in October. She was replaced by Commissioner and long-time resident Marty Olsen, which left a vacancy on our Board of Commissioners, which was filled by Ray Rodriguez who had previously held that position.

In 2020 we look forward to continuing our CPR training curriculum and expanding our program to include additional opportunities for those wishing to learn this life saving technique. Please contact me if you have questions or concerns regarding our department. Thank you for your support and interest, and may you and your family enjoy a safe and productive 2020.

Sincerely,

Runs Wood

Russell J. Wood, Fire Chief

Table of Contents

Glenside FPD Annual Report

Chief's Welcome and Notesi
Table of Contentsii
Our Mission Statement1
2019 Response Summary2
2019 District History
50 th Anniversary Celebration
Service Awards9-13
Training Center
Station Projects / Foreign Fire Insurance Tax Board18
District Grants / Sharps Disposal Program19
Incidents and Fire Loss
District Personnel / Demographics24-29
District Training and Certifications for 2019
Board Meetings/Special Recognition
District Training
Glenside Community Commitment and Charity42-49
Public Education Events
Fire Prevention Bureau
Annual Firehouse and Statistical Reports56
Emergency Responses by Unit
ALS vs BLS comparison
2019 Mutual Aid Ambulance Report
Annual Report Incident Type Report61-63
Incidents by Day of Week / Shift64
Year to Date Incident Participation65-66

Glenside Fire District 2019

Our Mission Statement

The Glenside Fire Protection District is dedicated to preserving the quality of life and property of our residents and businesses by providing diverse, high quality services that answer the needs of our community. We will participate actively in the community through education and prevention, serving as a role model that is identifiable, accountable, and one that lets the community know:

"We're There and We Care"



1

Annual Report 2019

The members of the Glenside Fire Protection District take great pride in providing the residents and visitors of the District with quality cost effective care each and every day.

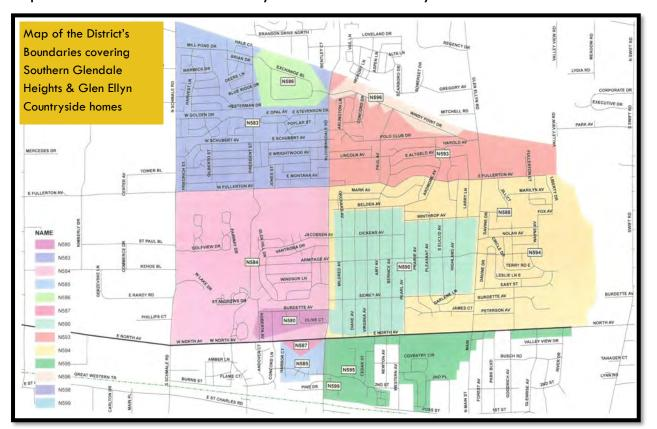
District members responded to 2,454 requests for service in 2019, an increase of less than 1% over 2018. Of the total responses 1,627 were Emergency Medical Services related and accounted for 66.3% of all calls this year (11% below 2018 numbers). Our Paramedics and Emergency Medical Technicians logged 1,544 ambulance runs on which 646 of those provided advanced life support services to patients.

Fire data includes 61 fire specific incidents and 86 hazardous condition incidents (with no fire). There were also 100 service related calls with the primary reason to assist with a lock-out (41 incidents) and 282 smoke detector activation calls (no fire) of the 438 total false alarm related calls.





The Glenside Fire Protection District was created in June of 1969 through a referendum approved by the voters of the Glen Ellyn Countryside unincorporated area and the voters of the Village of Glendale Heights. In October of 1970 a new fire station was dedicated and held 6 pieces of fire equipment and provided a training room and living areas for the firefighters. In 1984 there was an addition of two long apparatus bays on the west side of the original building and in 1994 a two phase renovation project was started. The first phase, the renovation of the apparatus bays and the underground fuel storage tanks was completed during 1994. However, the second phase, the demolition of the meeting room and living areas of the original building and the construction of new living areas and administrative offices had to wait for funding. In March of 2002 the residents of the Glenside Fire Protection District voted to approve a 3 million bond issue to renovate the 32 year old fire station. On July 31, 2004 the dedication of the renovated fire station was opened to the citizens for their inspection. The building which was funded by the citizens is expected to serve the community for the next century.





The Glenside Fire Protection District, formed by its citizens in 1969 is organized under the general laws of the State of Illinois providing for the organization and operation of fire protection districts and is now under the provisions of the Fire Protection District Act of the State of Illinois, as amended (70 ILCS 705/0.01 et seq.). The District is located in west suburban DuPage County, approximately 25 miles West of the City of Chicago.

Each day, 24 hours a day, a minimum of five persons are on duty to respond to a variety of emergency incidents. Monday thru Friday from 8AM until 4:30PM an administrative staff of five additional personnel are on duty. Fire Chief Russell Wood and Deputy Chief Richard Cassady manage the daily operations. The three Trustees are elected by the citizens of the fire district to administer the funds and set policies for the District. The three Commissioners are appointed by the Board of Trustees and serve to support the hiring and promotional processes of full-time firefighters for the District.


Board of Trustees	Board of Commissioners
Nicholas Kosiara, President	John Tautkus, Chairman
Richard Osborn, Secretary	Javier Guzman, Secretary
J. Martin Olsen, Treasurer	Raymond Rodriguez

The District is a multi-million dollar operation protecting 34,000 citizens in the community 24 hours each day 365 days each year. The District is proud to have a new ISO Class 2 rating and was OSHA inspected during 2017 with no violations.

The District provides a full range of services to its residents including, but not limited to: fire suppression and emergency medical services, hazardous materials response, fire prevention and public education, juvenile fire setters and various community events.

50th Anniversary Celebration

The District celebrated its 50th anniversary in June, 2019. In preparation for this milestone event, the District's historical committee planned for several events including an open house and celebratory brunch that was combined with the service awards from 2018. The station received some "face-lifts" for the open house including painting, new lighting, completion of the new workout room, installation of historical display cases, creation of decade picture posters, an anniversary book and more! Old scrapbooks were on display as well as personnel rosters and pictures throughout the years.



Display cases (pictured above) were filled with Glenside historical artifacts and items of interest and marked with tent cards for observers to learn a little more about Glenside History. Picture posters (below) were created for each decade of the anniversary and hung in the hallways of the downstairs, leading to the training room. New personnel pictures were taken and updated on the existing "wall of fame."



50th Anniversary Celebration

A new District patch was selected and introduced to kickoff the 2019 anniversary year. Insignias were changed on all uniforms and vehicles.

A 50th Anniversary book was compiled by the Glenside Historical committee, commemorating the last 50 years of the Glenside Fire Protection District's History. This 56 page book contained information about the District over



the 50 years with highlights of the five fire chiefs who have served the District.

Historical timelines by the decade touched on key District milestones as well as a two-page spread of pictures. Vehicles throughout the years were identified and the various avenues of service to the community was featured along with group shots of employees. The book is available to be viewed at the station.




GLENSIDE FIRE PROTECTION DISTRICT THROUGH THE YEARS 1969-2019



Book cover (above) and back page (right).

The book was also given to all current and former employees who joined us for the 50th celebration. A copy will be archived in the District's historical records to hopefully be referenced for the next milestone anniversary!



50th Anniversary Celebration / Open House

The entire station was open to the public for touring. The apparatus floor contained public education materials and information, food and anniversary cake, a photo prop opportunity and laid out on the North side of the floor was all of the equipment that is carried from one of the engines.



50th Anniversary Celebration / Open House



Glenside Fire District 50th Anniversary & Open House

Pictures including, visitors & employees who joined us to help celebrate!



50th Anniversary Celebration Continues

The day following the District's open house in celebration of its 50th anniversary, an employee brunch was held at the Glendale Lakes Golf Club. Current employees, retirees and previous Chiefs were all invited to join in the celebration.

50th Anniversary Celebration / Service Awards

Chief Russ Wood and Deputy Chief Rich Cassady emceed the event as the District recognized the service anniversaries for its current employees.



Glenside recognizes employees who are celebrating a milestone years of service, by acknowledging every five years. This milestone also coincides with the District's longevity recognition for part-time and full -time employees through the policies and procedures.

Retirements and special recognitions are also acknowledged at the event. This year, Fire Marshal Curt Shires "retired" from his full-time Fire Marshal position with the District. He has stayed on the remainder of the calendar year in a part-time capacity for cross training purposes.

Two of the three District Trustees that were present, were President Nick Kosiara and Rich Osborn. Both were presented with a plaque commemorating the District's 50 year history and anniversary.



Service Awards 2018- Celebrated in 2019



GLENSIDE FIRE PROTECTION DISTRICT SERVICE AWARDS RECOGNITION JUNE, 2019

5 Years of Service -

Commissioner John Tautkus Firefighter/PM Ike Evans Firefighter/PM Joe Taylor

Firefighter/PM Dave Zielinski

10 Years of Service - Firefighter/PM Kyle Lipponeur Firefighter Lino Novielli

15 Years of Service - Acting Officer Jeff Hammond

20 Years of Service -

25 Years of Service -

30 Years of Service -

35 Years of Service -

Firefighter Bob Johnston

Lieutenant Steve Lipowski Firefighter Chris Wallin Firefighter Mike Small

Chief Russ Wood

Trustee Rich Osborn

Service Awards 2018- Celebrated in 2019



Service Awards - Family Pictures



Service Hwards/50th Anniversary Celebration

Winner of the Golden Ticket—Jayden Novielli


Jayden was the lucky recipient of the 50th anniversary golden ticket at the service awards event. Jayden was recognized as Fire Chief for the Day and got to come to the fire station to spend time with his firefighters. He made sure the office was in order before heading out to direct the firefighters with their daily training. He inspected all apparatus and gear, grabbed a bite to eat with the crew before heading off to some meetings (like Chiefs do!).

Thank you Chief Jayden for your service!

Purchasing for the Future-Training Center

The District training center was purchased in August, 2017.

The property is being used to train firefighters in disciplines such as single family structural firefighting, emergency medical services, hazardous materials and specialty rescue responses. Cooperative training exercises are also being completed with neighboring departments and organizations, as well as MABAS Division 12 departments. Pictures (below) are of the modified interior rooms and





Firefighters practice opening a locked door using a forcible entry prop. A valuable tool when teaching and practicing skills for opening doors. The prop was on loan from the Elmhurst Fire Department for several weeks. (Pictures below and right)



Purchasing for the Future—Training Center



House Training Evolutions took place on October 30th and 31st as a surprise snow covered the area.

Crews practiced hose line advancement, search and rescue as well as fireground communications.

Post drill critiques are a valuable learning tool. Working on unit problems revealed during training reduces the probability of errors on an emergency scene.





By utilizing the training house right next to the fire station, the shifts can more easily schedule these training exercises.



Purchasing for the Future—Training Center

Training Officers Chris Cavanaugh and Jeff Hammond have continuously enhanced the training center by creating mazes, additional openings such as access hatches from the main floor to the crawl space, etc.

Pictures on this page are of the roof training that took place in November after a roof prop had been assembled in-house by members of the training team and Gold Shift.

Rooftop vertical ventilation is one of the more dangerous operations that firefighters can undertake.









Practicing in a non-hazardous environment helps firefighters improve their speed, proficiency and readiness for performing on an emergency scene.



Wednesday night training in March and then again in October focused on fire, search and rescue at the training house. Multiple scenarios provided the firefighters with the opportunity to practice forcible entry, hose advancement, and team work.

The training committee have built in several training props within the house itself. Here firefighters simulate entering a bedroom window to perform a search.









Station Projects / Foreign Fire Board

Foreign Fire Insurance Board

The Glenside Foreign Fire Insurance Tax Board was created within the department to receive and authorize the expense of funds for the maintenance, use and benefit of the District as well as its members, as designated by Illinois State Statute. The Illinois Municipal League collects 2% of fire related taxable premiums from out of state insurance companies with policies in state to provide to all fire departments.

The Glenside Foreign Fire Insurance Board completed focusing on the needs of the District and its members. The board continued to approve money to be spent on kitchen supplies that benefit all shifts and employees. Scholarships for education and training are also made available to all employees in the amount of \$3,000 annually.

They also approved the purchase and completed installation for reverse osmosis filters for both the upstairs and admin kitchen sinks. The filtered drinking water stations continue to be used and now show that the equivalent of 8,900 disposable plastic bottles were eliminated from our waste system. The number had been 2500 at the end of 2018.



another great year of



The board had earmarked money designated to be used on the new workout/ exercise room going into the lower level of the District, along with the

relocation of the Quartermaster's supplies to the apparatus bay area. Their persistence paid off and the project was completed in June of this year! The firefighters now have a state of the art new workout area that is almost ten times the space they had prior! New equipment was purchased including a Peloton and annual membership to access instructor led workout routines specific to each individual's request.

In 2019, the board also approved expenditures for a personal "go" bag, workout shoes, and personalized radio straps as an option for employees for the annual recognition gift. Expenses for annual recognition gifts were shared with the

18 recognition gift. Expenses for annual recognition gifts were shared with the District.

District Grants

Sharps Disposal Program

The District is proud to continue to be the leaders in DuPage County fire districts with the Sharps Disposal Program implemented in 2015. We continue to use a portion of the IPRF Safety Grant money to support the cost of the Sharps Program and assist not only the citizens of the District but we also never turn away anyone disposing of sharps. In 2017, the Village of Glendale Heights waste disposal company, Republic Services, contracted to partner with us and now provide a supplemental payment to the program annually. Donations are also accepted from all non-residents who are able.

The program has grown since its inception (see the disposal chart below) and is not only appreciated by those utilizing the program but encourages everyone to reduce their carbon footprint within our environment. Programs in Cook County are growing and it is our hope that other fire departments in DuPage will soon follow.

-	•						
Disposal Numbers:							
	2015	2016	2017*	2018	2019		
Containers Collected (Note: various sizes)	157	458	484	560	624		
Waste by Volume (Approx.) Cubic Feet	20.3	74.5	104.78	98.02	108.16		
By Weight (Approx.) in Pounds	270	990	1,395	1,305	1,440		
Cost of Disposal & Additional Containers	\$453	\$1,799	\$1,551	\$2,993	\$2,658		
Donations Collected	\$42	\$702	\$1,182	\$2,200	\$2,187		


local VOGH disposal program



Weather is often times a challenge in the fire service with severe cold temperatures in the winter months and icy conditions as seen on this firefighter's helmet.

A record breaking code spell was experienced the last few days of January, calling it the polar vortex.

Often times large amounts of snow as was seen at the end of January. Maintenance and clearing of snow in front and back of the fire station is critical as vehicles are called to duty on heavy snow days.





Noteworthy Facts:

There were 86 hazardous condition incidents in 2019 or 3.51% of all calls, and two distinct severe weather calls related to floods.



Noteworthy Facts:

86 hazardous condition calls (with no fire) were primarily related to gas leaks (36), carbon monoxide (23) and power lines being down (17).

A mutual aid gas leak at Army Trail and Gladstone in March tied up the shift for most of the afternoon.

A car drove into the storefront of one of the businesses in the Full Bloom Shopping Center on Bloomingdale Road in March. The same week another vehicle went into the wall of the Taco Bell on North Ave.



Noteworthy Facts:

There were only 6 cooking fires accounting for 10% of all fire incident calls. Cooking area fires caused approximately \$710 in damages down again, this year by 80% compared to 2018.

Gold Shift took the most calls in 2019 with 34.63% of all calls; the District was busiest equally on Saturday and Sundays.



October 31st, one of four car fires for the year, this one occurring in a resident's driveway on Windsor Ave. (pictured left)

September 27th, a garage fire occurred (pictured below) in the unincorporated area of the District on Bernice.



Noteworthy Facts:

116 vehicle incidents occurred ranging from accident with injuries to rescue and extrication 4 of those incidents were vehicle fires accounting for 3.5% of all vehicle related calls for the District

AMITA Glen Oaks Dumpster Fire (pictured below left) and one on North Avenue (right).

Six dumpster or outside receptacle fires were logged in 2019. Another ten outside trash or



waste fires occurred as well.





An auto aid call was received on May 31st for Wheaton Fire box alarm for a home fire. Firefighters wait for direction from the on-site officer.

(Pictured left)

Glenside was first on the scene and were first to get water on the fire. Carol Stream Tower assisted from a higher level. Lt. Siewierski and his shift worked the scene that day.



Glenside Fire responds auto aid to Bloomingdale FPD for a house fire on Rosedale Ave. Crews above work together to fight the fire and ensure that it is out (pictured above). Glenside personnel check for hot spots near the home's roof (pictured right).



The Glenside Fire Protection District Personnel



Nicholas Kosiara, President Serving Since 1990

TRUSTEES



Richard Osborn, Secretary Serving Since 2013



J. Martin Olsen, Treasurer Serving Since 2014



John Tautkus, Chairman Serving Since 2013

COMMISSIONERS



Javier Guzman Serving Since 2017



Raymond Rodriguez Serving Since 2017

ADMINISTRATION

Russell Wood Fire Chief Serving Since 1989





Richard Cassady Deputy Chief Serving Since 1997



Brad Butler Fire Marshal Serving Since 2019



Curt Shires PT Fire Inspector Serving Since 2006



Jeremy Montgomery PT Fire Inspector Serving Since 2019

Laura Haiden Administrative Asst Serving Since 2007





Alexandra Galanopulos Secretary Serving Since 2012

FULL-TIME FIREFIGHTERS and FULL-TIME PARAMEDICS ON DAILY SHIFTS

Black Shift



Lt Stephen Liposwki Serving Since 1994



AO Michael Pacie, Jr. Serving Since 2010



FF/PM Christopher Wallin FF/PM S. Isaac Evans Serving Since 1993



Serving Since 2012

PM/FF Michael Guevara Serving Since 2018





PM/FF John Brennan Serving Since 2017



Red Shift



Lt Chris Cavanaugh Serving Since 2001

AO Brian Hauser, Jr. Serving Since 2011



FF/PM Kyle Lipponeur Serving Since 2008



FF/PM David Wick Serving Since 2019

PM/FF Matthew Kaiser Serving Since 2015





PM/FF David Zielinski Serving Since 2007

Gold Shift



Lt Walter Siewierski Serving Since 1986



AO Jeffery Hammond Serving Since 2002



FF/PM Joseph Taylor Serving Since 2013



FF/PM Richard Malinoski Serving Since 2015

PM/FF Katherine Little

Serving Since 2009



PM/FF Nicholas Berghaus

Serving Since 2019

PART-TIME FIREFIGHTERS



Ryan Dlouhy

Serving Since 2017



Jordan Francik

Serving Since 2018



Robert Johnston

Serving Since 1998



Natalino Novielli

Serving Since 2007



Gregory Gravina

Serving Since 2014



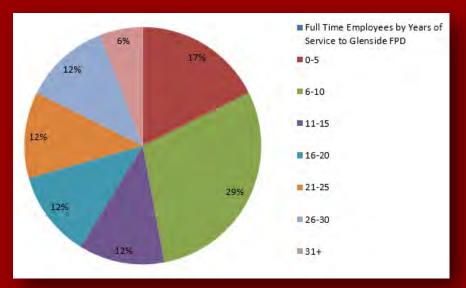
Michael Small

Serving Since 1994

Note: Pictures shown are according to the roster as of December 31, 2019. All full-time contract paramedics also serve as part-time firefighters for the District, but were not pictured on this page. "A person doesn't need to be an officer to be a leader. On the contrary, leaders are often apparent long before they earn a title."

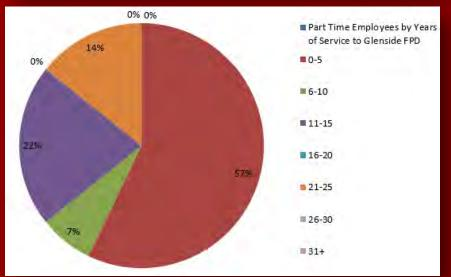
- P.11, Step Up and Lead

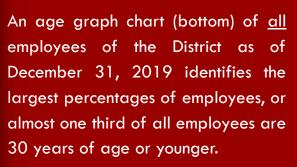
DISTRICT DEMOGRAPHICS



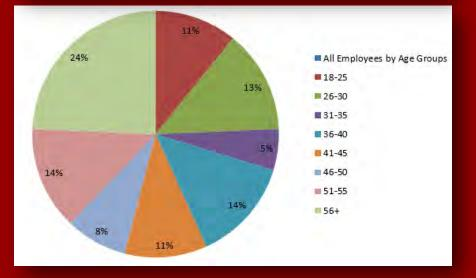
Graph charts show the demographics of the District members by years of service, both full-time and part-time (left and center).

Note: PSI contract employees were included in the part-time numbers. Trustees and Commissioners are not in cluded in these statistics.






Note: Almost half (43%) of the District's part-time employees also fall in this same percentage.



Board Meetings & Special Recognition

Remembering Trustee Sharon Christopher (Service 1998-2019)



Sharon was elected as a Trustee to the district in 1991. She was successfully re-elected each time and was still a Trustee at the time of her death. Sharon was very involved with the District and community over the years that I knew her – serving as Fire District Trustee, Fire Pension Board Trustee, Police Pension Board Trustee, Fire District Health Insurance Cooperative Board member, Community Events Committee, and various other committees as well. (cont. next page)





Remembering Trustee Sharon Christopher (Service 1998-2019)



Trustee Christopher was not afraid to speak her mind and stand up for what she thought was right. I will remember her for being a fighter, a proud supporter of the District and the community, and she was proud to wear our patch and to tell people

she was with the fire department.

Trustee Christopher will be greatly missed, we lost a true friend when we lost her.

Fire Chief Russ Wood



Personnel With The District

Swearing-in of Firefighter David Wick

The District welcomed new full-time firefighter/paramedic David Wick to the Glenside Family on May 14th at the Board of Trustees Meeting. President Kosiara led Mr. Wick with the Oath of Office. David's family member joined him for this exciting start to his career.



Swearing-in of Trustee J. Martin Olsen and Commissioner Ray Rodriguez



On November 12, 2019 Commissioner J. Martin Olsen was sworn in to the open Trustee position replacing Trustee Sharon Christopher (pictured left).

Ray Rodriguez was welcomed back into the Commissioner position thereafter. (pictured right).



Board Meetings & Special Recognition

Wood Dale Recognition

Glenside was invited by the Wood Dale FPD to participate in several training exercises. The drill ran from June 25 through July 11 2019. The drills consisted of RIT training and live fire training . Acknowledgement was given to DC Cassady, Lt. Cavanaugh, FF Joe Taylor, AO Jeff Hammond, FF Rick Malinoski for their assistance during these drills.



EMS Assisted Citizen Recognition

On Tuesday, February 19th Chief Russ Wood and Lieutenant Chris Cavanaugh along with the VOGH Police Dept and DuPage Senior Citizens Council recognized John Lachman for his quick thinking and heroism. Mr. Lachman delivers food for Meals on Wheels and upon hearing the internal cry for help at one of his stops, quickly dialed 9-1-1 and waited for emergency personnel to arrive.



Special Recognition and Awards

Illinois Fire Chiefs Association Scholarship Awardees

Recipients of scholarship money towards continued education for 2019 were Firefighter Rick Malinoski, Acting Officer Mike Pacie, and Firefighter Joe Taylor. All three firefighters are working on their higher education to earn degrees.





IFSAP President

Administrative Assistant Laura Haiden was sworn in as President of the Illinois Fire Service Administrative Professionals organization, an of the Illinois Fire Chiefs Association. She has served on the board for eight additional years as Director and Secretary and will complete her one year term as President in 2020. The IFSAP website can be found at: www.ifsap.org



Laura Haiden, IFSAP President (2019-2020) Glenside Fire Protection District

OSFM and NIMS Certificates

Fire Officer II - Jeffery C. Hammond

Fire Officer I - Kyle Lipponeur, Richard Malinoski, Joseph Russell Taylor, Christopher Wallin

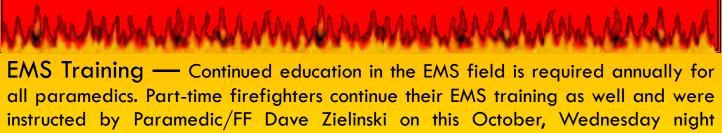
Fire Department Incident Safety Officer - Jeffery C. Hammond

Rope Operations - Kyle Lipponeur

Advanced Technician Firefighter - Richard Malinoski

Fire Service Instructor II - Jeffery C. Hammond

Fire Service Instructor I - Richard Malinoski



training session.





Training Classes & Exercises

Wednesday Drill Nights

Career and part-time members train together every Wednesday night. Training covers a number of disciplines such as structural firefighting, EMS, Hazardous Materials responses or technical rescue.







Pictured left—Wednesday night drill, ladder training and exercises.



Hazardous Materials Training in 2019



September, 2019—Firefighters participated in live hazardous material drills with MABAS Division 12 located in Addison. MABAS Division 12 drills are coordinated internally by the training officer, currently Lt. Cavanaugh. All firefighters are encouraged to attend the sessions.





November, 2019 Decontamination training took place on all shifts and on Wednesday night drill. Weekly training is made available to all employees. ³⁷



Training Classes & Exercises

Live fire training took place in Wood Dale on homes that were being demolished in July, 2019. This provided opportunity for District personnel to train on hose line advancement, victim search and removal, roof ventilation and self-rescue techniques.

A short picture video was added to the website for the public to view.





Training Classes & Exercises



Training Classes & Exercises



Live fire training took place at the Addison Burn Tower in October, 2019. This provided opportunity for District personnel to train on hose line advancement, victim search and removal, roof ventilation and self-rescue techniques.

Training Classes & Exercises

The power stair chair continues to be an instrumental tool for the paramedics when moving a patient. The chair enables paramedics to move patients from upper levels in their homes to a waiting cot and helps to alleviate lifting injuries to the firefighters. New firefighter David Wick receives training on the chair as pictured below. Acting Officer Hammond oversees the training as Paramedic/FF Guevara plays the role of the patient. (Pictured below, left)



An annual consumption drill (pictures below) was conducted in October for all firefighters to determine the amount of time it takes the individual to consume an SCBA (Self-contained breathing apparatus) air bottle while performing firefighting related tasks.







Glenside Community Commitment



Duck Rescue — Spring, 2019

Black shift under the direction of Lt. Lipowski came to the rescue of a mother duck and her 11 little ones near the corner of North Avenue and Glen Ellyn Road. Concerned citizens made the call, stating that the little ones had just disappeared as momma duck crossed the manhole cover. Firefighter Wallin provided the assist as momma duck watched on nervously.



Video of the save was recorded by the citizen who made the call and was shared with local news coverage through Fox 32 Chicago. The video and information was shared both in the evening news and the next morning.

Momma and the babies were enticed to the retention pond behind Menards where they were last seen floating away.





Caring in Our Community

Park Parties

the Village Assisting of Glendale Heights with their annual Park Parties, the Glenside Fire District will attend as many park parties in the District as possible. Public relations and education is the focus of the attendance at these events, as well as having a little bit of fun as you can see in some of the pictures shown!

(Pictures courtesy of David Genty, VOGH)

000000











2019 Summer Park Parties

Genside Members attend summer park parties coordinated by the Village of Glendale Heights



Caring in Our Community







Each summer the Fire District assists with the VOGH Safety Town summer camp event. Public education is reviewed with the summer campers in the program.



Let's Get Involved...We Help When Where We Can...

National Night Out took place on August 6, 2019...Partnered with the Glendale Heights Police Department officers, our firefighters were there to make sure the kids had fun and learned about fire safety. This annual public event continues to draw the community out on the end of summer evening to meet their local heroes.





We're There and We Care...

Canine Companions for Independence Training Group brought their therapy dogs to the fire station to train and acclimate the puppies. Paramedic/FF Kaiser reaps the benefits.



Glenside Community Commitment...



Patriot Day 2019

Our shift members joined Bloomingdale FPD and the Village of Glendale Heights personnel on September 11th to recognize and remember the loss of life and sacrifice given by so many. DC Cassady carries a wreath to be placed on the memorial display. Pictures left and below.



Senior Citizen Annual Holiday Luncheon 2019

(Right) Deputy Chief Cassady assists with the VOGH Senior Holiday Lunch, serving senior citizens lunch. Not pictured but attended were Chief Wood and Fire Marshal Brad Butler.

ictures courtesy of David Genty, VOGH



Glenside Community Commitment...



Stocking Lake Becerra

It is the tradition of the Glenside Professional Fire Fighters Association-Local 3277 to stock the lake with fish for the annual Fishing Derby held by the Village of Glendale Heights. The fire fighters use funds from their union monies to contract with an organization from Missouri to bring a variety of fish up for the event.

Unfortunately due to continued bad weather, the Fishing Derby was canceled this year not once but twice. Hopefully by next year the fish will be even bigger when they are caught!

Thank you to their organization and members for their continued efforts to make kids happy through these coordinated family friendly events within our town.

Glenside Community Commitment...

Mayor of the Day Welcomed!

The District assisted the Village of Glendale Heights with Mayor for the Day and welcomed the group with a tour of facilities, providing information on what firefighters do at the fire station on a daily basis. The group sent thank you cards after their visit and their parents expressed their overall appreciation for the time allotted to them.

Pictured right & below.





Station tours are available by appointment for groups.

Community Involvement!

Christmas Sharing — Administrative Staff and the Glenside Professional Firefighters Association donated funds toward the Village of Glendale Heights's Annual Christmas Sharing Program. Administrative Staff went shopping this year for 7 families, totaling 19 children and have made this an annual tradition of giving back to the community. Some of the gifts are pictured below.



Healing Reunion — Administrative Staff provided a setting for the teenagers and families involved in the damaging bonfire in 2018. Several of the families effected by the incident, as well as the first responders that treated the injured, found the get together to be beneficial. It was also very therapeutic to meet the kids and have them share with us what that night meant to them and how much they appreciated our efforts.

Public Education Events

Health & Safety Fair 2019

The District and its representatives continue to be active members of the annual Health & Safety Fair Team. In its 23rd year the Health & Safety Fair provides resources, information, training and knowledge to its community members across a variety of areas every year on the first Wednesday in October.



The teddy bear clinic is run by the AMITA Health hospital staff and firefighters/paramedics from both Glenside Fire and Bloomingdale Fire Districts.

Chief Russ Wood and new public education coordinator Acting Officer Brian Hauser (pictured below, center back row) with the rest of the Health & Safety committee members.



Public Education Events



Annual Public Education Events

The District and its members were once again present at various public education events held within our community as well as at our own station.

- O Glendale Heights 5-Day Fest with fireworks, first aid tent and public education information provided
- Health And Safety Fair held at the Glendale Heights Sports Center
- Fishing Derby, Chili Cook-Off and Harvest Fest (unfortunately all canceled due to weather in 2019)
- Various Parties in the Park sponsored by the Village
- National Night Out

See detailed report with public attendance summaries for a complete listing of events.

Annual In School Education Program

The District has continued to work with the administration for schools that reside within our District. The 2nd Grade Fire Safety Program has continued in the District 16 schools for the past 10 years. This past year, the students were evaluated at the beginning and end of the 7 month program.

- 55% of students went from fail to pass on the fire safety quiz, bringing all students to an acceptable fire safety knowledge level
- \diamond 85% of students increased their overall quiz score over the course of the program

Public Education Events & Community Involvement





FF Evans at Touch a Truck; Unknown FF speaking to the kids; A/O Paice, A/O Hammond (CPR Instructors) and PT FF Francik in a group picture; Fire Marshal Shires at Glen Ellyn Animal Hospital with animal oxygen masks; Deputy Chief Cassady at the Anti Bullying rally at District 15 schools; Lt. Siewierski speaking to the kids at Safety Town during summer camp; a new photo prop for the District reminding citzens about testing their smoke alarms; District members at Glendale Heights Fest in the First Aid tent awaiting the kick-off of fireworks; Black Shift members with Santa and Mrs. Claus for the annual Breakfast with Santa (center).

Fire Prevention Bureau



In 2019, the Glenside Fire Prevention Bureau as well as the Village of Glendale Heights, has experienced both growth and change. We sadly said goodbye to Inspectors Larry Cox and Katie Little, welcomed new

Fire Marshal Brad Butler and Inspector Jeremy Montgomery and continue to be blessed with the experience, wisdom and mentoring of Fire Marshal Curt Shires.

Of the many changes that have occurred in our Fire Prevention Bureau, perhaps the most important and game changing, was the beginning of our transition from a paper form fire inspection program to an I-Pad based format. With the help and expertise from Lt. Lipowski and Inspector Montgomery, the foundation for our future fire inspection program has been completed, with implementation to begin in early February 2020. This upgrade will change the way we do business by improving our ability to eliminate unnecessary redundancy, expand our level of communication, streamline the fire inspection process and decrease the

amount of time between fire inspections. Our ultimate goal is to offer an annual fire inspection and re-inspection for the over 500 occupancies that currently reside within our fire protection district.

We continued our commitment to educating and assisting our older adult community with a series of fire safety presentations and outreach programs specifically designed to address the needs of our most vulnerable residents. Our programs of providing and



Family Dollar Grand Re-Opening on North Avenue

installing free smoke and carbon monoxide detectors, responding to calls for assistance on a variety of other fire and life safety issues, and our residential key box program, has fostered a close relationship between our fire department and our most precious seniors. Our goal is to continue delivering the message that we care and we are always there to help make their lives safer.

Fire Prevention Bureau



Fire Marshal Butler present for the opening of the new Freddy's Frozen Custard & Steakburgers Restaurant on North Ave

As a result of the village's hard work and

commitment to making Glendale Heights a great place to do business, we have seen an uptick in growth and re-development, which we anticipate to continue for the foreseeable future. The demand for plans review has increased significantly, with 121 plan reviews, 103 acceptance tests performed and 30 final occupancies completed. Our goal for the future is to continue our great relationship with the Community Development Department, review plans and submit comments in five days or less and help new and existing businesses reach

their business objectives and goals in a timely manner.

Chief Wood present at the Remodel and reopening of the Sub-Zero, Wolf and Cove Showroom on Exchange Blvd.



Looking ahead to 2020. We will explore and implement new ways of storing our archived plans, extend the new I-Pad firehouse inspection program to include inspection checklists for all of the inspections that we conduct, add permit and other related forms to our website, update our fee schedule, ordinances and require annual fire alarm/sprinkler inspections for all occupancies within our district.

Fire Prevention Bureau

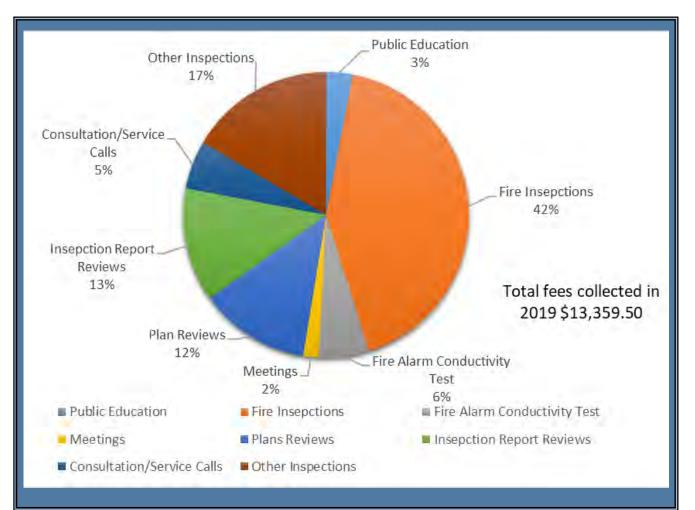
We wish to take this opportunity to thank all of our partners in the village's Administration, Community Development, Parks, Recreation and Facilities, Public Works, Police Department, B & F, EIS, DuComm and the Senior Center. We understand that without their help, support and expertise we would not have been able to enjoy our many successes and accomplishments throughout the year.

Finally, a special thanks to our fire protection district's board of trustees and commissioners for their commitment, wisdom and foresight. Their guidance and support allow us to provide the highest level of service to those that we proudly serve and protect.

Brad Butler, Fire Marshal

Curt Shires, PT Fire Marshal

Jeremy Montgomery, PT Fire Inspector





The following pages provide reporting data generated from Firehouse Software, a National Fire Incident Reporting System (NFIRS). This is the compliant reporting and records management software system the District utilizes to track fire and emergency medical services (EMS) calls. This system also tracks the scheduling of firefighters, training, equipment, public education events and many other fire department related information that requires tracking. The District also tracks specific training, certifications, legal requirements and other data in Target Solutions.

EMS call records are supported by additional information through the Image Trend System and the billing process with an outside contracted billing company.

RESPONSES BY UNIT 2019

7
39
1,697
1,467
7
415
28
4
36
15
1
0
3,716



Note: Station Standby occurred for 106 responses in 2019





Glenside Fire Protection District Historical Comparison of Transports

ALS vs. BLS

	2015	2016	2017	2018	2019
ALS Transports	760	703	633	685	578
BLS Transports	364	427	400	492	401
Refused Treat/Transport	231	362	214	317	346
Treated, Refused Transport	97	149	223	180	102
DOA	10	26	16	17	17
MPR	73	75	51	43	4
Treated, Transferred Care	12	16	37	45	28
Transported by GSDE	1124	1130	1263	1177	979
ALS Calls (Total)	825	993	845	973	612
BLS Calls (Total)	723	766	797	785	418
Total Calls	1580	1851	1642	1829	1544



Ambulance Mutual Aid Given vs. Received

		2015			2016	1		2017	,	2	2018			2019	
	Given	Received		Given	Received		Given	R	eceived	Given	Receiv	ed	Given	Receive	d
January		4 ()		6 ()		8	6		3	4		3	2
Febuary		4 ()		5 1			4	0		3	9		2	7
March		5 4	ļ.		66	5		7	1		6	8		4	9
April		9	5		4 1			4	5		4	7		4	7
May		6 !	5		7 1			5	2		6	0		2	2
June		5 8	3	1	2 2	2		2	3		6	11		4	0
July		8 (5		5 5	5		7	0		1	1		9	2
August	1	0	5		4 5	5		2	3		1	5		3	0
September		4 !	5		8 4	Ļ		2	15		7	3		0	10
October	1	1 :	L		4 4	ŀ		2	4		2	4		7	3
November		9 :	3		5 ()		5	6		3	2		7	1
December		7 2	2		8 1	_		8	9		3	3		7	4
Total	8	2 4	5	7	4 30)		56	54	4	5	57	5	2	47
+/-		30	5		44	Ļ	-		2			-12			5

	[2010				2011	L	1		2012		 	2013			2014	
	Given	Re	eceived		Given	R	eceived		Given	Re	eceived	Given	Ree	ceived	Given	Re	eceived
January		0	7			6	3			2	5		5	1		4	0
Febuary		0	4			2	12			3	3		0	1		3	3
March		3	2			3	9			5	10		4	4		3	0
April		1	6			1	3			3	4		3	2		3	0
May		6	5			2	6			2	4		7	1		7	1
June		7	8			6	3			2	4		4	2		4	1
July		3	10			4	4			2	12		5	0		1	2
August		5	7			6	8			1	7		3	1		4	5
September		4	13			5	7			3	1		3	0		2	4
October		4	8			5	5			3	7		5	1		11	2
November		5	4			4	7			3	2		2	0		4	2
December		4	3			2	3			2	8		4	3		6	2
Total		42	77		2	16	70			31	67	2	15	16		52	22
+/-			-35	-			-24				-36			29			30



Glenside Fire Protection District

Annual Report Aid Responses by Department

Alarm Date Between {01/01/2019} And {12/31/2019}

Type of Aid	Count	Type of Aid	Count
ADSN Addison Fire Protection District		GLYN Glen Ellyn Fire Protection District	
Mutual aid received	1		
Automatic aid received	9)	12
Mutual aid given	2		
Automatic aid given	8	HAPK Hanover Park Fire Protection Distric	t
		. Mutual aid given	1
	20	Automatic aid given	2
BLMD Bloomingdale Fire Protection Distr:			3
Mutual aid received	ict		5
Automatic aid received	9	ITAS Itasca Fire Protection Dist.	
Mutual aid given	25	Automatic aid given	-
	37	state and given	1
Automatic aid given	29		1
	100		
		MEDIC 29 Carol Stream Ambulance	
BLMD-E-21 Engine 21		Mutual aid received	1
Automatic aid received	1		
	<u></u>		1
	1	PACE Paralla Time P	
		ROSE Roselle Fire Department Automatic aid received	
BSNV Bensenville Fire Department			6
Mutual aid given		Mutual aid given	1
	1	Automatic aid given	7
	+		14
CRST Carol Stream Fire Protection Distric	- -		
Mutual aid received		WEGO West Chicago Fire Department	
Automatic aid received		Mutual aid given	2
Mutual aid given	33	Automatic aid given	1
Automatic aid given	15	-	
	20		3
	103		
		WFLD Winfield FPD	
ELMH Elmhurst Fire Department		Automatic aid received	1
Automatic aid given	1	-	1
		ä	-
	l	WHTN Wheaton Fire Department	
ENCINE 20 Concil Charles -		Mutual aid received	0
ENGINE 29 Carol Stream Engine Mutual aid received	į	Automatic aid received	8
	1	Mutual aid given	10
Automatic aid received	1.		5
	2		23
GLYN Glen Ellyn Fire Protection District			
Automatic aid received	1		
Mutual aid given	9		
Automatic aid given	2		



Annual Report Incident Type Report

Alarm Date Between {01/01/2019} And {12/31/2019}

1 Fire 33 1.34% \$42,750 113 Building fire 33 1.34% \$42,750 131 Cooking fire, confined to container 6 0.24% \$710 131 Passenger vehicle fire 4 0.16% \$15,000 142 Brush or brush-and-grass mixture fire 2 0.08% \$2,000 154 Dumpster or other outside trash receptacle 5 0.20% \$20 155 Outside stationary compactor/compacted 1 0.04% \$15,000 155 Outside stationary compactor/compacted 1 0.04% \$0 200 Overpressure rupture, explosion, overheat 1 0.04% \$0 21 Excessive heat, scorch burns with no 1 0.04% \$0 22 Motor vehicle accident with injuries 94 3.83% \$0 23 Motor vehicle Accident with no injuries 9 0.36% \$0 24 Motor Vehicle Accident with no injuries 9 0.36% \$0 33 Lock-in (if lock out, use 511) 3 0.12% \$0 34 Motor Vehicle Accident with no injuries 9 0.36% \$0 35 Removal of victim(s) from stalled elevator 3 0	ince a		Pet of	Total Est Loss	Pct of Losses
111 Building fire 33 1.34% \$42,750 113 Cooking fire, confined to container 6 0.24% \$710 131 Passenger vehicle fire 4 0.16% \$15,000 142 Brush or brush-and-grass mixture fire 2 0.08% \$0 151 Outside rubbish, trash or waste fire 8 0.32% \$2,000 154 Dumpster or other outside trash receptacle 5 0.20% \$0 155 Outside stationary compactor/compacted 1 0.04% \$15,000 200 Overpressure rupture, explosion, overheat 1 0.04% \$0 201 Deverpressure rupture, explosion, overheat 1 0.04% \$0 21 Excessive heat, scorch burns with no 1 0.04% \$0 22 Motor vehicle/pedestrian accident with 1,290 52.56% \$0 23 Motor vehicle/pedestrian accident (MV Ped) 7 0.28% \$0 24 Motor Vehicle Accident with no injuries 9 0.36% \$0 33 Lock-in (if lock out, use 511) 3 0.12% \$0 34 Escandous Condition (No Fire) 4 0.04% \$0 400 Harardous condition, Other 1 0		June	THEADENES		
113 Cooking fire, confined to container 6 0.24% \$710 131 Passenger vehicle fire 4 0.16% \$15,000 142 Brush or brush-and-grass mixture fire 2 0.08% \$0 151 Outside rubbish, trash or waste fire 8 0.32% \$2,000 155 Outside stationary compactor/compacted 1 0.04% \$15,000 55 2.460% \$75,460 20 Overpressure Rupture, Explosion, Overheat 1 0.04% \$0 21 Excessive heat, scorch burns with no 1 0.04% \$0 22 Motor vehicle accident with injuries 94 3.83% \$0 231 Lock-in (if lock out, use 511) 3 0.28% \$0 232 Motor vehicle Accident with injuries 9 3.6% \$0 233 Motor vehicle/pedestrian accident (MV Ped) 7 0.28% \$0 234 Motor Vehicle Accident with no injuries 9 0.36% \$0 235 Extrication of victim(s) from vehicle 2 0.06% \$0 236 Strication of victim(s) from stalled elevator 3 0.12% \$0 24 Gardous condition, Other 1 0.04% <td< td=""><td>a fire</td><td>22</td><td>1 2/8</td><td>640 750</td><td>43.33%</td></td<>	a fire	22	1 2/8	640 750	43.33%
131 Passenger vehicle fire 4 0.16% \$15,000 142 Brush or brush-and-grass mixture fire 2 0.08% \$0 151 Outside rubbish, trash or waste fire 8 0.32% \$2,000 155 Outside stationary compactor/compacted 1 0.04% \$15,000 155 Outside stationary compactor/compacted 1 0.04% \$15,000 200 Overpressure Rupture, Explosion, Overheat 1 0.04% \$0 21 Excessive heat, scorch burns with no 1 0.04% \$0 21 EMS call, excluding vehicle accident with 1,290 \$2.56% \$0 321 Motor vehicle Accident with injuries 94 3.83% \$0 322 Motor vehicle/pedestrian accident (MV Ped) 7 0.28% \$0 331 Lock-in (if lock out , use 511) 3 0.12% \$0 342 Strication of victim(s) from stalled elevator 3 0.12% \$0 353 Removal of victim(s) from stalled elevator 3 0.12% \$0 361 Swimming/recreational water areas rescue 1 0.04% \$0 353 Removal of victim(s) from stalled elevator 3 0.12% \$0 <td< td=""><td>-</td><td></td><td></td><td></td><td>43.33%</td></td<>	-				43.33%
142 Brush or brush-and-grass mixture fire 2 0.08% \$0 151 Outside rubbish, trash or waste fire 8 0.32% \$2,000 154 Dumpster or other outside trash receptacle 5 0.04% \$0 155 Outside stationary compactor/compacted 1 0.04% \$15,000 155 Outside stationary compactor/compacted 1 0.04% \$15,000 150 Overpressure Rupture, Explosion, Overheat 1 0.04% \$0 200 Overpressure rupture, explosion, overheat 1 0.04% \$0 21 Excessive heat, scorch burns with no 1 0.04% \$0 22 Excessive heat, assist EMS crew 1 0.04% \$0 23 Motor vehicle accident with injuries 9 3.83% \$0 24 Motor Vehicle Accident with no injuries 9 3.63% \$0 324 Motor Vehicle Accident with no injuries 9 3.63% \$0 324 Motor Vehicle Accident with no injuries 9 3.63% \$0 324 Motor Vehicle Accident with no injuries 9 3.63% \$0 325 Extrication of victim(s) from stalled elevator 3 0.12% \$0 36				1	15.20%
151 Outside rubbish, trash or waste fire 8 0.32% \$2,000 154 Dumpster or other outside trash receptacle 5 0.20% \$0 155 Outside stationary compactor/compacted 1 0.04% \$15,000 55 2.40% \$75,460 200 Overpressure rupture, explosion, overheat 1 0.04% \$0 21 Excessive heat, scorch burns with no 1 0.04% \$0 22 0.08% \$0 321 EMS call, excluding vehicle accident with 1,290 52.56% \$0 322 Motor vehicle accident with no injuries 9 3.83% \$0 324 Motor Vehicle Accident with no injuries 9 0.36% \$0 324 Motor Vehicle Accident with no injuries 9 0.36% \$0 324 Motor Vehicle Accident with no injuries 9 0.36% \$0 325 Extrication of victim(s) from stalled elevator 3 0.12% \$0 361 Swimming/recreational water areas rescue 1 0.04% \$0 361 Swimming/recreational volter 1 0.04% \$0 362 Account of victim(s) from stalled elevator 3 0.12% \$0 <td></td> <td>_</td> <td></td> <td></td> <td>15.20%</td>		_			15.20%
154 Dumpster or other outside trash receptacle 5 0.20% \$0 155 Outside stationary compactor/compacted 1 0.04% \$15,000 55 2.60% \$75,660 200 Overpressure Ruptuxe, Explosion, Overheat (no fire) 0.04% \$0 201 Overpressure rupture, explosion, overheat 1 0.04% \$0 21 Excessive heat, scorch burns with no 1 0.04% \$0 22 Motor vehicle accident with 1,290 52.56% \$0 321 EMS call, excluding vehicle accident with 1,290 52.56% \$0 322 Motor vehicle Accident with no injuries 9 3.83% \$0 323 Motor vehicle Accident with no injuries 9 0.36% \$0 331 Lock-in (if lock out, use 511) 3 0.12% \$0 353 Removal of victim(s) from stalled elevator 3 0.12% \$0 361 Swimming/recreational water areas rescue 1 0.04% \$0 4 Easerdous Condition, Other 1 0.04% \$0 411 Gasoline or other flammable liquid spill 2 0.04% \$0 42 Carbon monoxide incident 23 0.93% \$0				•	2.02%
155 Outside stationary compactor/compacted 1 0.04% \$15,000 55 2.60% \$75,460 200 Overpressure rupture, explosion, overheat 1 0.04% \$0 251 Excessive heat, scorch burns with no 1 0.04% \$0 2 0.04% \$0 \$0 321 EMS call, excluding vehicle accident with 1,290 52.56% \$0 322 Motor vehicle/pedestrian accident (MV Ped) 7 0.28% \$0 323 Motor vehicle/pedestrian accident (MV Ped) 7 0.28% \$0 324 Motor Vehicle Accident with no injuries 9 0.36% \$0 331 Lock-in (if lock out , use 511) 3 0.12% \$0 342 Motor Vehicle Accident with no injuries 9 0.36% \$0 353 Removal of victim(s) from stalled elevator 3 0.12% \$0 361 Swimming/recreational water areas rescue 1 0.04% \$0 4 6 6 6 \$0 411 Gasoline or other flammable liquid spill 2 0.04% \$0 42 Carbon monoxide incident 23 0.93% \$0 42 Gasolin		_			2.02%
55 2.60% \$75,660 2 Overpressure Rupture, Explosion, Overheat 1 0.04% \$0 251 Excessive heat, scorch burns with no 1 0.04% \$0 2 C.08% \$0 2 C.08% \$0 311 Medical assist, assist EMS crew 1 0.04% \$0 321 EMS call, excluding vehicle accident with 1,290 52.56% \$0 322 Motor vehicle accident with injuries 94 3.83% \$0 322 Motor vehicle Accident with no injuries 9 0.36% \$0 331 Lock-in (if lock out, use 511) 3 0.12% \$0 342 Motor Vehicle Accident with no injuries 9 0.36% \$0 351 Excerciation of victim(s) from stalled elevator 3 0.12% \$0 353 Removal of victim(s) from stalled elevator 3 0.12% \$0 361 Swimming/recreational water areas rescue 1 0.04% \$0 311 Gascline or other flammable liquid spill<	_				15.20%
2 Overpressure Rupture, Explosion, Overheat (no fire) 200 Overpressure rupture, explosion, overheat 1 0.04% \$0 251 Excessive heat, scorch burns with no 1 0.04% \$0 2 0.08% \$0 3 Rescue £ Emergency Medical Service Incident 2 0.04% \$0 311 Medical assist, assist EMS crew 1 0.04% \$0 321 EMS call, excluding vehicle accident with 1,290 52.56% \$0 322 Motor vehicle accident with injuries 94 3.83% \$0 323 Motor vehicle/pedestrian accident (MV Ped) 7 0.28% \$0 324 Motor Vehicle Accident with no injuries 9 0.36% \$0 331 Lock-in (if lock out , use 511) 3 0.12% \$0 352 Extrication of victim(s) from vehicle 2 0.08% \$0 361 Swimming/recreational water areas rescue 1 0.04% \$0 361 Swimming/recreational water areas rescue 1 0.04% \$0 411 Gas leak (natural gas or LPG) 34 1.3	stationary compactor/compacted				
200 Overpressure rupture, explosion, overheat 1 0.04% \$0 251 Excessive heat, scorch burns with no 1 0.04% \$0 2 0.08% \$0 2 0.08% \$0 3 Rescue & Emergency Medical Service Incident 0.04% \$0 31 Medical assist, assist EMS crew 1 0.04% \$0 321 EMS call, excluding vehicle accident with 1,290 52.56% \$0 322 Motor vehicle accident with injuries 94 3.83% \$0 323 Motor vehicle/pedestrian accident (MV Ped) 7 0.28% \$0 324 Motor vehicle Accident with no injuries 9 0.36% \$0 324 Motor vehicle Accident with no injuries 9 0.36% \$0 324 Motor vehicle Accident with no injuries 9 0.36% \$0 324 Motor vehicle 2 0.08% \$0 331 Lock-in (if lock out, use 511) 3 0.12% \$0 352 Extrication of victim(s) from stalled elevator 3 0.12% \$0 361		59	2.40%	\$75,460	76.489
200 Overpressure rupture, explosion, overheat 1 0.04% \$0 251 Excessive heat, scorch burns with no 1 0.04% \$0 2 0.08% \$0 2 0.08% \$0 3 Rescue & Emergency Medical Service Incident 0.04% \$0 31 Medical assist, assist EMS crew 1 0.04% \$0 321 EMS call, excluding vehicle accident with 1,290 52.56% \$0 322 Motor vehicle accident with injuries 94 3.83% \$0 323 Motor vehicle/pedestrian accident (MV Ped) 7 0.28% \$0 324 Motor vehicle Accident with no injuries 9 0.36% \$0 324 Motor vehicle Accident with no injuries 9 0.36% \$0 324 Motor vehicle Accident with no injuries 9 0.36% \$0 324 Motor vehicle 2 0.08% \$0 331 Lock-in (if lock out, use 511) 3 0.12% \$0 352 Extrication of victim(s) from stalled elevator 3 0.12% \$0 361					
251 Excessive heat, scorch burns with no 1 0.04% \$0 2 0.08% \$0 2 0.08% \$0 3 Rescue & Emergency Medical Service Incident 30 311 Medical assist, assist EMS crew 1 0.04% \$0 321 EMS call, excluding vehicle accident with 1,290 52.56% \$0 322 Motor vehicle accident with injuries 94 3.83% \$0 323 Motor vehicle/pedestrian accident (MV Ped) 7 0.28% \$0 324 Motor Vehicle Accident with no injuries 9 0.36% \$0 331 Lock-in (if lock out , use 511) 3 0.12% \$0 352 Extrication of victim(s) from vehicle 2 0.08% \$0 361 Swimming/recreational water areas rescue 1 0.04% \$0 311 Gasoline or other flammable liquid spill 2 0.08% \$0 312 Gas leak (natural gas or LPG) 34 1.38% \$0 312 Gas leak (natural gas or LPG) 34 1.38% \$0 314 Electrical wring/equipment problem, Other 1 0.04% \$0 314 Electrical wring/equipment problem, Other	sure Rupture, Explosion, Overheat(no fir	:e)			
2 C.08% \$0 3 Rescue & Emergency Medical Service Incident 1 0.04% \$0 321 Medical assist, assist EMS crew 1 0.04% \$0 321 EMS call, excluding vehicle accident with 1,290 52.56% \$0 322 Motor vehicle accident with injuries 94 3.83% \$0 323 Motor vehicle/pedestrian accident (MV Ped) 7 0.28% \$0 324 Motor Vehicle Accident with no injuries 9 0.36% \$0 324 Motor Vehicle Accident with no injuries 9 0.36% \$0 324 Motor Vehicle Accident with no injuries 9 0.36% \$0 325 Extrication of victim(s) from vehicle 2 0.08% \$0 325 Extrication of victim(s) from stalled elevator 3 0.12% \$0 326 Stardous condition, Other 1 0.04% \$0 326 Swimming/recreational water areas rescue 1 0.04% \$0 321 Casleak (natural gas or LPG) 34 1.38% \$0 324 Carbon monoxide	essure rupture, explosion, overheat	1	0.04%	\$ O	0.00%
3 Rescue & Emergency Medical Service Incident 311 Medical assist, assist EMS crew 1 0.04% \$0 321 EMS call, excluding vehicle accident with 1,290 52.56% \$0 322 Motor vehicle accident with injuries 94 3.83% \$0 323 Motor vehicle/pedestrian accident (MV Ped) 7 0.28% \$0 324 Motor Vehicle Accident with no injuries 9 0.36% \$0 324 Motor Vehicle Accident with no injuries 9 0.36% \$0 325 Extrication of victim(s) from vehicle 2 0.08% \$0 326 Swimming/recreational water areas rescue 1 0.04% \$0 326 Motor Condition (No Fire) 2 0.08% \$0 327 Motor vehicle Condition, Other 1 0.04% \$0 328 Memoval of victim(s) from stalled elevator 3 0.12% \$0 329 Motor State and (natural gas or LPG) 34 1.38% \$0 321 Casl eak (natural gas or LPG) 34 1.38% \$0 324 Carbon monoxide incident 23 0.93% \$0 324 40 Electrical wiring/equipment problem, Other 1 0.04% <td>ive heat, scorch burns with no</td> <td>1</td> <td>0.04%</td> <td>\$0</td> <td>0.00%</td>	ive heat, scorch burns with no	1	0.04%	\$0	0.00%
311 Medical assist, assist EMS crew 1 0.04% \$0 321 EMS call, excluding vehicle accident with 1,290 52.56% \$0 322 Motor vehicle accident with injuries 94 3.83% \$0 323 Motor vehicle/pedestrian accident (MV Ped) 7 0.28% \$0 324 Motor Vehicle Accident with no injuries 9 0.36% \$0 324 Motor Vehicle Accident with no injuries 9 0.36% \$0 331 Lock-in (if lock out, use 511) 3 0.12% \$0 352 Extrication of victim(s) from vehicle 2 0.08% \$0 361 Swimming/recreational water areas rescue 1 0.04% \$0 1,410 57.45% \$0 400 Hazardous condition, Other 1 0.04% \$0 411 Gasoline or other flammable liquid spill 2 0.08% \$0 412 Gas leak (natural gas or LPG) 34 1.38% \$0 424 Carbon monoxide incident 23 0.93% \$0 440 Electrical wiring/equipment problem, Other 1 0.04% \$0 441 Heat from short circuit (wiring), 2 0.08% \$1,200 <td></td> <td>2</td> <td>0.08%</td> <td>\$0</td> <td>0.00%</td>		2	0.08%	\$0	0.00%
311 Medical assist, assist EMS crew 1 0.04% \$0 321 EMS call, excluding vehicle accident with 1,290 52.56% \$0 322 Motor vehicle accident with injuries 94 3.83% \$0 323 Motor vehicle/pedestrian accident (MV Ped) 7 0.28% \$0 324 Motor Vehicle Accident with no injuries 9 0.36% \$0 324 Motor Vehicle Accident with no injuries 9 0.36% \$0 331 Lock-in (if lock out, use 511) 3 0.12% \$0 352 Extrication of victim(s) from vehicle 2 0.08% \$0 353 Removal of victim(s) from stalled elevator 3 0.12% \$0 361 Swimming/recreational water areas rescue 1 0.04% \$0 1,410 57.45% \$0 441 Gasoline or other flammable liquid spill 2 0.08% \$0 442 Carbon monoxide incident 23 0.93% \$0 444 Power line down 40 0.16% \$0	× .				
321 EMS call, excluding vehicle accident with1,29052.56%\$0322 Motor vehicle accident with injuries943.83%\$0323 Motor vehicle/pedestrian accident (MV Ped)70.28%\$0324 Motor Vehicle Accident with no injuries90.36%\$0321 Lock-in (if lock out , use 511)30.12%\$0325 Extrication of victim(s) from vehicle20.08%\$03261 Swimming/recreational water areas rescue10.04%\$03261 Swimming/recreational water areas rescue10.04%\$03261 Gas leak (natural gas or LPG)341.38%\$0327 Gas leak (natural gas or LPG)341.38%\$0328 Leat from short circuit (wiring),20.08%\$1,200329 Mathematical wiring/equipment problem, Other10.04%\$0344 Power line down140.57%\$0					
322 Motor vehicle accident with injuries943.83%\$0323 Motor vehicle/pedestrian accident (MV Ped)70.28%\$0324 Motor Vehicle Accident with no injuries90.36%\$0321 Lock-in (if lock out , use 511)30.12%\$0352 Extrication of victim(s) from vehicle20.08%\$0353 Removal of victim(s) from stalled elevator30.12%\$0361 Swimming/recreational water areas rescue10.04%\$011,41057.45%\$0341 Gasoline or other flammable liquid spill20.08%\$0342 Carbon monoxide incident230.93%\$0344 Electrical wiring/equipment problem, Other10.04%\$0344 Heat from short circuit (wiring),20.08%\$1,200344 Power line down140.57%\$0					0.00%
323Motor vehicle/pedestrian accident (MV Ped)70.28%\$0324Motor Vehicle Accident with no injuries90.36%\$0331Lock-in (if lock out , use 511)30.12%\$0352Extrication of victim(s) from vehicle20.08%\$0353Removal of victim(s) from stalled elevator30.12%\$0361Swimming/recreational water areas rescue10.04%\$0361Swimming/recreational water areas rescue10.04%\$0361Sacondition (No Fire)10.04%\$0361Gasoline or other flammable liquid spill20.08%\$0312Gas leak (natural gas or LPG)341.38%\$0314Electrical wiring/equipment problem, Other10.04%\$0314Heat from short circuit (wiring),20.08%\$1,200314Power line down140.57%\$0					0.00%
324 Motor Vehicle Accident with no injuries90.36%\$0331 Lock-in (if lock out , use 511)30.12%\$0352 Extrication of victim(s) from vehicle20.08%\$0353 Removal of victim(s) from stalled elevator30.12%\$0361 Swimming/recreational water areas rescue10.04%\$01,41057.45%\$04 Eazardous Condition (No Fire)10.04%\$0400 Hazardous condition, Other10.04%\$0411 Gasoline or other flammable liquid spill20.08%\$0412 Gas leak (natural gas or LPG)341.38%\$0424 Carbon monoxide incident230.93%\$0440 Electrical wiring/equipment problem, Other10.04%\$0444 Power line down140.57%\$0		94			0.009
331 Lock-in (if lock out , use 511) 3 0.12% \$0 352 Extrication of victim(s) from vehicle 2 0.08% \$0 353 Removal of victim(s) from stalled elevator 3 0.12% \$0 361 Swimming/recreational water areas rescue 1 0.04% \$0 1,410 57.45% \$0 4 Hazardous condition (No Fire) 1 0.04% \$0 400 Hazardous condition, Other 1 0.04% \$0 411 Gasoline or other flammable liquid spill 2 0.08% \$0 412 Gas leak (natural gas or LPG) 34 1.38% \$0 424 Carbon monoxide incident 23 0.93% \$0 440 Electrical wiring/equipment problem, Other 1 0.04% \$1,200 444 Power line down 14 0.57% \$0		7			0.00
352 Extrication of victim(s) from vehicle20.08%\$0353 Removal of victim(s) from stalled elevator30.12%\$0361 Swimming/recreational water areas rescue10.04%\$01,41057.45%\$04 Hazardous Condition (No Fire)10.04%\$0400 Hazardous condition, Other10.04%\$0411 Gasoline or other flammable liquid spill20.08%\$0412 Gas leak (natural gas or LPG)341.38%\$0424 Carbon monoxide incident230.93%\$0440 Electrical wiring/equipment problem, Other10.04%\$0441 Heat from short circuit (wiring),20.08%\$1,200444 Power line down140.57%\$0		9		\$0	0.00
353 Removal of victim(s) from stalled elevator30.12%\$0361 Swimming/recreational water areas rescue10.04%\$01,41057.45%\$04 Hazardous Condition (No Fire)400 Hazardous condition, Other10.04%\$0411 Gasoline or other flammable liquid spill20.08%\$0412 Gas leak (natural gas or LPG)341.38%\$0424 Carbon monoxide incident230.93%\$0440 Electrical wiring/equipment problem, Other10.04%\$0441 Heat from short circuit (wiring),20.08%\$1,200444 Power line down140.57%\$0		3		\$0	0.00
361 Swimming/recreational water areas rescue10.04%\$01,41057.45%\$01,41057.45%\$0400 Hazardous condition, Other10.04%\$0411 Gasoline or other flammable liquid spill20.08%\$0412 Gas leak (natural gas or LPG)341.38%\$0424 Carbon monoxide incident230.93%\$0440 Electrical wiring/equipment problem, Other10.04%\$1,200441 Heat from short circuit (wiring),20.08%\$1,200444 Power line down140.57%\$0		2	0.08%	\$0	0.009
1,41057.45%\$0400 Hazardous condition, Other10.04%\$0411 Gasoline or other flammable liquid spill20.08%\$0412 Gas leak (natural gas or LPG)341.38%\$0424 Carbon monoxide incident230.93%\$0440 Electrical wiring/equipment problem, Other10.04%\$0441 Heat from short circuit (wiring),20.08%\$1,200442 Overheated motor40.16%\$0444 Power line down140.57%\$0		3		\$0	0.00%
Hazardous Condition (No Fire)400 Hazardous condition, Other10.04%\$0411 Gasoline or other flammable liquid spill20.08%\$0412 Gas leak (natural gas or LPG)341.38%\$0424 Carbon monoxide incident230.93%\$0440 Electrical wiring/equipment problem, Other10.04%\$0441 Heat from short circuit (wiring),20.08%\$1,200442 Overheated motor40.16%\$0444 Power line down140.57%\$0	ng/recreational water areas rescue	1	0.04%	\$0	0.00
400 Hazardous condition, Other10.04%\$0411 Gasoline or other flammable liquid spill20.08%\$0412 Gas leak (natural gas or LPG)341.38%\$0424 Carbon monoxide incident230.93%\$0440 Electrical wiring/equipment problem, Other10.04%\$0441 Heat from short circuit (wiring),20.08%\$1,200442 Overheated motor40.16%\$0444 Power line down140.57%\$0	1.	,410	57.45%	\$0	0.00%
400 Hazardous condition, Other10.04%\$0411 Gasoline or other flammable liquid spill20.08%\$0412 Gas leak (natural gas or LPG)341.38%\$0424 Carbon monoxide incident230.93%\$0440 Electrical wiring/equipment problem, Other10.04%\$0441 Heat from short circuit (wiring),20.08%\$1,200442 Overheated motor40.16%\$0444 Power line down140.57%\$0					
411 Gasoline or other flammable liquid spill20.08%\$0412 Gas leak (natural gas or LPG)341.38%\$0424 Carbon monoxide incident230.93%\$0440 Electrical wiring/equipment problem, Other10.04%\$0441 Heat from short circuit (wiring),20.08%\$1,200442 Overheated motor40.16%\$0444 Power line down140.57%\$0		-	0.040	* 0	0.000
412 Gas leak (natural gas or LPG)341.38%\$0424 Carbon monoxide incident230.93%\$0440 Electrical wiring/equipment problem, Other10.04%\$0441 Heat from short circuit (wiring),20.08%\$1,200442 Overheated motor40.16%\$0444 Power line down140.57%\$0					0.00%
124 Carbon monoxide incident230.93%\$0140 Electrical wiring/equipment problem, Other10.04%\$0141 Heat from short circuit (wiring),20.08%\$1,200142 Overheated motor40.16%\$0144 Power line down140.57%\$0					0.00
140 Electrical wiring/equipment problem, Other10.04%\$0141 Heat from short circuit (wiring),20.08%\$1,200142 Overheated motor40.16%\$0144 Power line down140.57%\$0					0.00
141 Heat from short circuit (wiring), 2 0.08% \$1,200 142 Overheated motor 4 0.16% \$0 144 Power line down 14 0.57% \$0					0.00
442 Overheated motor 4 0.16% \$0 144 Power line down 14 0.57% \$0				,	0.009
144 Power line down 14 0.57% \$0					1.21
·					0.00
					0.00
445 Arcing, shorted electrical equipment30.12%\$0					0.00
461 Building or structure weakened or collapsed20.08%\$0	ng or structure weakened or collapsed	2	0.08%	\$0	0.00%



Glenside Fire Protection District

Annual Report Incident Type Report

Alarm Date Between {01/01/2019} And {12/31/2019}

Incident Type	A	Pct of	Total	Pct of
4 Hazardous Condition (No Fire)	Count	Incidents	Est Loss	Losses
	86	3.50%	\$1,200	1.219
5 Service Call				
510 Person in distress, Other	2	0.08%	\$0	0.00%
511 Lock-out	41	1.67%	\$0 \$0	0.00%
520 Water problem, Other	4	0.16%	\$2,000	2.02%
522 Water or steam leak	22	0.89%	¢_,000 \$0	0.00%
531 Smoke or odor removal	9	0.36%	\$0	0.00%
541 Animal problem	1	0.04%	\$0 \$0	0.00%
542 Animal rescue	1	0.04%	\$0 \$0	0.00%
51 Assist police or other governmental agency	3	0.12%	\$0 \$0	0.00%
52 Police matter	1	0.04%	\$0 \$0	0.00%
53 Public service	3	0.12%	\$0 \$0	0.00%
54 Assist invalid	215	8.76%	\$0 \$0	0.00%
61 Unauthorized burning	7	0.28%	\$0 \$0	0.00%
71 Cover assignment, standby, moveup	8	0.32%	\$0	0.00%
	317	12.91%	\$2,000	2.02%
Good Intent Call				
11 Dispatched & cancelled en route	84	3.42%	\$0	0.00%
21 Wrong location	1	0.04%	\$0 \$0	0.00%
22 No Incident found on arrival at dispatch	47	1.91%	\$0 \$0	0.00%
51 Smoke scare, odor of smoke	7	0.28%	\$0 \$0	0.00%
52 Steam, vapor, fog or dust thought to be	1	0.04%	\$0 \$0	0.00%
	140	5.70%	\$0	0.00%
False Alarm & False Call				
)0 False alarm or false call, Other	1	0.16%		
10 Malicious, mischievous false call, Other	. 4	0.16%	\$0	0.00%
2 Direct tie to FD, malicious false alarm	3	0.12%	\$0	0.00%
5 Local alarm system, malicious false alarm	3	0.12%	\$0	0.00%
0 System malfunction, Other	5	0.20%	\$0	0.00%
1 Sprinkler activation due to malfunction	2	0.08%	\$0	0.00%
3 Smoke detector activation due to	3	0.12%	\$0	0.00%
5 Alarm system sounded due to malfunction	7	0.28%	\$0	0.00%
6 CO detector activation due to malfunction	14	0.57%	\$0	0.00%
1 Sprinkler activation, no fire -	13	0.52%	\$0	0.00%
3 Smoke detector activation, no fire -	5	0.20%	\$20,000	20.27%
4 Detector activation, no fire -	282	11.49%	\$0	0.00%
5 Alarm system activation, no fire -	7	0.28%	\$0	0.00%
Sibtan accivacion, no ilre -	76	3.09%	\$0	0.00%



Glenside Fire Protection District

Annual Report Incident Type Report

Alarm Date Between {01/01/2019} And {12/31/2019}

		Pct of	Total	Pct of
Incident Type	Count	Incidents	Est Loss	Losses
7 False Alarm & False Call				
746 Carbon monoxide detector activation, no CO	14	0.57%	\$0	0.00%
	438	17.84%	\$20,000	20.27%
8 Severe Weather & Natural Disaster				
812 Flood assessment	2	0.08%	\$0	0.00%
	2	0.08%	\$0	0.00%

Total Incident Count: 2454

Total Est Loss:

\$98,560



Glenside Fire Protection District Annual Report Incidents by Day of Week/Shift Alarm Date Between 01/01/2019 and 12/31/2019

Day/Shift	Count	Percentage			
Sunday			INCID	ENT 7	/
1 Black	110	4.48%	REPOR	TING	Ó
2 Red	103	4.19%			alla.
3 Gold	90	3.66%			
	303	12.34%			
Monday					
1 Black	130	5.29%			
2 Red	99	4.03%			
3 Gold	125	5.09%			
	354	14.42%	Incident N	Notes:	
Tuesday			In 2019 th	e nercení	tac
1 Black	117	4.76%		-	-
2 Red	123	5.01%	calls came	in on bo	oth
3 Gold	132	5.37%	Saturdays	and Sun	day
	372	15.15%	throughou	t the year	r a
Wednesday			percentage	of most	ca
1 Black	126	5.13%	occurred o		
2 Red	123	5.01%	occurred o	II IIIuIst	Jay
3 Gold	120	4.89%			
	369	15.03%			
Thursday					
1 Black	119	4.84%			
2 Red	112	4.56%			
3 Gold	156	6.35%			
	387	15.77%			
Friday	107	5 1 7 0/	Total	Incident	a k
1 Black	127	5.17%			5 L
2 Red	113	4.60%	Day/Shift		
3 Gold	126	5.3%	1 Black	836	
	366	14.91%	2 Red	768	
Saturday			3 Gold	850	
1 Black	107	4.36%		2,454	
2 Red	95	3.87%		,	
3 Gold	101	4.11%			
	303	12.34%			



ige of least h ays and the calls ays.

Total l	Incidents	by Shift
Day/Shift	Count	Percent
1 Black	836	34.07%
2 Red	768	31.30%
3 Gold	850	34.63%
	2,454	100%

Glenside Fire Protection District



Annual Report Year-to-date Incident Participation

Activity Date Between {01/01/2019} And {12/31/2019}

													ercei
0	0	0	0	0	0	0	1	53	46	58	48	206	8.3
35	29	73	54	88	63	60	80	71	75	93	68	789	32.1
0	0	1	0	0	1	0	0	1	0	0	0	3	0.1
7	5	5	0	3	2	5	6	7	7	4	5	56	2.2
62	69	29	26	23	19	18	30	41	44	27	29	417	16.9
63	35	38	41	28	17	35	18	24	39	3	35	376	15.3
27	34	26	23	23	15	9	0	0	11	36	30	234	9.5
15	9	21	12	27	20	8	26	23	26	34	47	268	10.9
0	4	26	12	7	10	9	0	0	0	0	0	68	2.7
6	12	9	11	9	17	17	15	17	8	25	23	169	6.8
43	64	54	56	70	53	32	61	59	58	71	69	690	28.1
31	38	44	31	28	28	33	44	40	45	43	49	454	18.5
35	39	38	32	41	24	24	23	29	33	44	42	404	16.4
25	41	16	1	0	0	0	0	0	0	0	0	83	3.3
20	7	15	8	5	10	7	0	0	0	0	0	72	2.9
6	26	16	2	10	13	3	12	21	5	19	7	140	5.7
54	58	40	49	48	49	44	80	61	58	65	63	669	27.2
38	2	1	7	3	0	8	0	0	0	0	0	59	2.4
29	27	43	19	39	17	10	47	30	25	35	42	363	14.7
41	54	42	21	46	30	30	38	36	32	39	40	449	18.2
46	49	58	1	0	24	32	52	44	44	33	45	428	17.4
21	51	19	32	36	23	29	29	21	37	31	42	371	15.1
0	1	0	1	6	21	9	0	0	0	0	2	40	1.6
25	22	14	15	37	16	29	37	20	32	32	44	323	13.1
33	26	35	29	38	36	31	43	32	23	47	20	393	16.0
40	71	51	49	40	42	35	51	2	0	0	0	381	15.5
3	0	1	0	0	0	0	0	0	0	0	0	4	0.1
31	47	31	44	28	29	24	29	51	37	47	32	430	17.5
4	12	21	15	12	22	9	30	21	19	15	18	198	8.0
34	49	28	34	28	36	35	24	80	42	26	32	448	18.2
51	55	39	37	27	61	40	44	69	36	0	2	461	18.7
0	0	0	0	18	38	21	53	40	36	42	41	289	11.7
2	1	3	3	0	2	0	0	1	0	0	2	14	0.5
74	71	66	53	48	44	45	49	81	47	64	62	704	28.6
	0 7 62 63 27 15 0 6 43 31 35 25 20 6 43 31 35 25 20 6 54 38 29 41 46 21 0 25 33 40 31 40 31 40 31 40 31 40 31 40 25 33 40 31 40 31 40 31 40 31 40 31 31 40 31 31 40 31 31 40 31 31 31 31 32 31 32 33 31 32 33 40 31 31 32 32 33 40 31 32 33 40 31 32 32 33 40 32 31 32 32 32 32 33 40 32 31 32 32 32 32 32 32 32 32 32 32 32 32 32	$\begin{array}{cccccccccccccccccccccccccccccccccccc$	$\begin{array}{cccccccccccccccccccccccccccccccccccc$	$ \begin{array}{ccccccccccccccccccccccccccccccccccc$			$ \begin{array}{cccccccccccccccccccccccccccccccccccc$	$ \begin{array}{cccccccccccccccccccccccccccccccccccc$	$ \begin{array}{cccccccccccccccccccccccccccccccccccc$	0 0 1 0 0 1 0 0 1 0 0 1 0 7 5 5 0 3 2 5 6 7 7 62 69 29 26 23 19 18 30 41 44 63 35 38 41 28 17 35 18 24 39 27 34 26 23 23 15 9 0 0 11 15 9 21 12 27 20 8 26 23 26 0 4 26 12 7 10 9 0 0 0 6 12 9 11 9 17 17 15 17 8 43 64 54 56 70 53 32 61 59 58 31 38 44 31 28 28 33 44 40 45 35 39 38 32 41 24 24 23 29 33 25 41 16 1 0 0 0 0 0 0 20 7 15 8 5 10 7 0 0 0 20 7 15 8 5 10 7 0 0 0 20 7 16 2 10 13 3 12 21	0 0 1 0 0 1 0 0 1 0 0 1 0 0 7 5 5 0 3 2 5 6 7 7 4 62 69 29 26 23 19 18 30 41 44 27 63 35 38 41 28 17 35 18 24 39 3 27 34 26 23 23 15 9 0 0 11 36 15 9 21 12 27 20 8 26 23 26 34 0 4 26 12 7 10 9 0 0 11 36 15 9 21 12 27 20 8 26 23 26 34 0 4 26 12 7 10 9 0 0 0 0 6 12 9 11 9 17 17 15 17 8 25 43 64 54 56 70 53 32 61 59 58 71 31 38 44 31 28 28 33 44 40 45 43 25 41 16 1 0 0 0 0 0 0 20 7 15 8 5 10 7 <t< td=""><td>0$0$$1$$0$$0$$1$$0$$0$$1$$0$$0$$1$$0$$0$$7$$5$$5$$0$$3$$2$$5$$6$$7$$7$$4$$5$$62$$69$$29$$26$$23$$19$$18$$30$$41$$44$$27$$29$$63$$35$$38$$41$$28$$17$$35$$18$$24$$39$$3$$35$$27$$34$$26$$23$$23$$15$$9$$0$$0$$11$$36$$30$$15$$9$$21$$12$$27$$20$$8$$26$$23$$26$$34$$47$$0$$4$$26$$12$$7$$10$$9$$0$$0$$0$$0$$0$$6$$12$$9$$11$$9$$17$$17$$15$$17$$8$$25$$23$$43$$64$$54$$56$$70$$53$$32$$61$$59$$58$$71$$69$$31$$38$$44$$31$$28$$28$$33$$44$$40$$45$$43$$49$$35$$39$$38$$32$$41$$24$$24$$23$$29$$33$$44$$42$$25$$41$$16$$1$$0$$0$$0$$0$$0$$0$$0$$0$$20$$7$$15$$8$$5$$10$$1$</td><td>35151763636364641000100100100100375503256774556626929262319183041442729417633538412817351824393353762734262323159001136302341592112272082623263447268042612710900000686129119171715178252316943645456705332615958716969031384431282833444045434945435393832412424232933444240425411610000000726261621013312215197140<</td></t<>	0 0 1 0 0 1 0 0 1 0 0 1 0 0 7 5 5 0 3 2 5 6 7 7 4 5 62 69 29 26 23 19 18 30 41 44 27 29 63 35 38 41 28 17 35 18 24 39 3 35 27 34 26 23 23 15 9 0 0 11 36 30 15 9 21 12 27 20 8 26 23 26 34 47 0 4 26 12 7 10 9 0 0 0 0 0 6 12 9 11 9 17 17 15 17 8 25 23 43 64 54 56 70 53 32 61 59 58 71 69 31 38 44 31 28 28 33 44 40 45 43 49 35 39 38 32 41 24 24 23 29 33 44 42 25 41 16 1 0 0 0 0 0 0 0 0 20 7 15 8 5 10 1	35151763636364641000100100100100375503256774556626929262319183041442729417633538412817351824393353762734262323159001136302341592112272082623263447268042612710900000686129119171715178252316943645456705332615958716969031384431282833444045434945435393832412424232933444240425411610000000726261621013312215197140<

			т	otal	Runs	by M	lonth	-			
Jan	205	Feb	218	Mar	201	Apr	183	May	200	Jun	193
Jul	184	Aug	207	Sep	220	Oct	203	Nov	231	Dec	209

Grand Total Runs: 2,454

A Fireman's Prayer

when I am called to duty God Give me strength to save some life Help me emprace a little child or save an older person from The horror of that fate. snable me to be alert and hear the weakest shout And quickly and efficiently to put the fire out. I want to fill my calling and to give the best in me To guard my every neighbor and protect his property And if according to my fate I m to lose my life, Please bless with your protecting hand my children and my wife.















GLENSIDE Fire Protection District



Proudly serving Glendale Heights and Glen Ellyn Countryside



1608 Bloomingdale Road Glendale Heights, IL 60139-2657 (630) 668-5323 Office (630) 668-5396 Fax www.glensidefire.org info@glensidefire.org

Fire Chief Russell J. Wood Deputy Chief Richard Cassady